

Quality Case Planning Participant Guide

Developed for the Juvenile Court Judges' Commission by: Rob Winesickle and Susie Watt

The Pennsylvania Child Welfare Resource Center

University of Pittsburgh, School of Social Work

Table of Contents

PowerPoint Presentation. Introductions. Applying the Principles of BARJ Discussion Guide. The Four Core Competencies (Notes).	Page 9 Page 10
Section 2: Assessment PowerPoint Presentation	Page 12
Section 3: Strengths and Barriers PowerPoint Presentation Strength-Based, Solution-Focused Questions Taking a Strength-Based, Solution Focused Approach: Think – Pair – Share Prochaska's and DiClemente's Change Model	Page 18 Page 21
Section 4: Developing Competencies PowerPoint Presentation. Think, Write, Share. Learning Objectives. Jigsaw Reading Activity: Instructions. Reading 1: The Five Domains of Competency. Reading 2: Six Things Juvenile Probation Must Do. Reading 3: Eight Steps in Effective Skill Training. Reading 4: Outputs and Outcomes: Measuring Competency Development. The 5 Competency Domains Most Relevant to Juvenile Offenders. The Case Planning Worksheet. Supporting Competency Development. Assessing and Planning.	Page 28 Page 29 Page 30 Page 31 Page 32 Page 33 Page 34 Page 35 Page 36
Section 5: Goal-Setting PowerPoint Presentation	Page 45 Page 46
Section 6: Monitoring and Support PowerPoint Presentation Learning Objectives Tracking Plan Implementation and Progress Is the Plan Working? Jack's Progress	Page 52 Page 53 Page 55
Section 7: Summary PowerPoint Presentation	Page 57
Appendix YLS User's Manual Case Studies YLS/CMI Assessment Document	

Case Plan Training SECTION 1: INTRODUCTION Full Course Agenda Section 1: Introduction Section 2: Assessment Section 3: Strengths and Barriers Section 4: Competency Development Section 5: Goal-Setting Section 6: Monitoring and Support Section 7: Summary **Learning Objectives** At the conclusion of this course, participants will be able to: Explain the way a good case plan addresses the components of restorative justice: Accountability, Community Safety, and Competency Development Use the case plan as a framework for conversation with clients and families Collaborate with a juvenile to set goals related to a prioritized criminogenic need Utilize a service matrix to select individualized support

Section 1: Introduction

- The Balanced Approach to Restorative Justice
- What Work Does a Good Case Plan Do?
- 4 Core Competencies and Case Planning
- The YLS/CMI: Maximizing Benefits

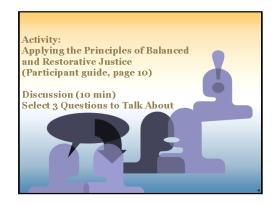
Introductions (page 9 of Participant Guide)

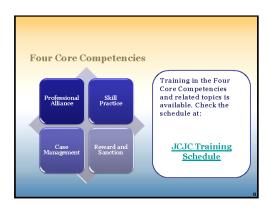
- Name
- County
- Experience as a JPO
- · One thing you are really good at
- One thing you want to know or be able to do in regard to case plans by the end of this training

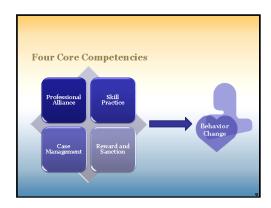
Balanced and Restorative Justice Principles

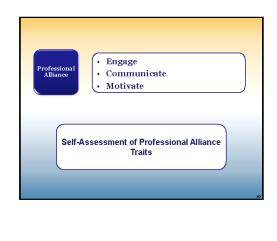


- Community Protection
- Offender Accountability
- Competency Development

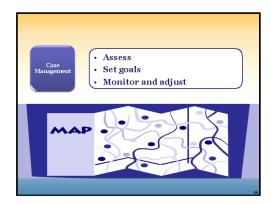










Skill Practice	Target Teach Provide and guide practice
,	What are the qualities of a good coach?





Benefits?	Challenges?
 List the benefits Prioritize: most important (☆) How to maximize benefit? 	List the challenges Prioritize: most urgent to address (☆) How to minimize impact?





Introductions

Tell us your:
• Name

 County Experience as a JPO One thing you are really good at One thing you want to know or be able to do in regard to case plans by the end of this training
Notes:
140165.
Network! Who in this training would you like to keep in touch with? Here is space for email addresses and other contact info:

Quality Case Planning: Applying the Principles of Balanced and Restorative Justice

Discussion Guide

Directions: As a group, read through the questions below. Select three of the six questions to discuss. Make an effort within your group to be sure that all members participate fully. Be ready to share a few key points of your discussion with the group at large.

- 1. How would you describe the functions of a **case plan**: What work should it do? What is it for, who does it serve, and how does it help?
- 2. Of the three components of restorative justice: **community protection**, **offender accountability**, and **competency development**, which is the most straightforward to address in a case plan, and which is the most challenging? Explain the thinking behind your answer.
- 3. How does a good case plan help to ensure the **balance** in balanced and restorative justice? What needs to be balanced, and how?
- 4. There are two aspects to **offender accountability**: the fulfillment of the obligation to repair harm, and the process of both understanding and acknowledging wrongfulness, impact, and responsibility. What means do you employ in case planning to address <u>both</u> aspects?
- 5. How often are you able to involve families in the case planning process? When and how can an offender's family participate in supporting and achieving BARJ outcomes? Provide examples of **family involvement**, if possible, from your experience.
- 6. The YLS/CMI is based on research into factors that affect the degree of **risk** for delinquent behavior. The assessment identifies the degree of risk and associated areas of need. Taking that assessment into account, what else should go into the case plan that serves to either manage or minimize that identified risk?

The Four Core Competencies



My areas of strength:

Training I have completed:

Training I need/would like:

14 Professional Alliance Traits

Articulate - Able to communicate freely. Provides sufficient detail and context for true communication to occur. Neither speaks in short utterances nor dominates a discussion by being verbose.

Attentive - Non-verbal communication (e.g., direct eye contact, head nods, body leaning forward) indicates alertness. Is not easily distracted and, when distraction occurs, quickly returns focus.

Authentic - Comments and actions are honest and straightforward. Does not use manipulation or half-truths in order to gain compliance. Says what he/she means and means what he/she says.

Confident - Is not wishy-washy about what he/she says. Knows the business of juvenile justice and communicates it with out hesitation or apology. Is comfortable saying "I don't know," but then will find out the answer, if needed. Conveys a sense of self-confidence about his/her knowledge and ability.

Empathetic- Understands the past and present circumstances of juveniles and their families and how barriers may have contributed to difficulties. Does not accept misbehavior, but can relate to how that behavior comes about. Recognizes that behavior is heavily influenced by internal and external, conditions, that not all people have similar abilities and talents to overcome their circumstances, and that different people may require different interventions. Is non-judgmental, but does not excuse or sympathize with antisocial or criminal behavior.

Empowering - Believes that people can change and communicates this belief with conviction. Provides juveniles with reasons to try behavioral change programs and strategies, especially ones that may stretch their comfort zone.

Flexible - Is able to change strategy as soon as there appears to be a reason to do so. Does not get stuck on one approach when that approach is not working. Recognizes that circumstances often change and that intervention strategies and case plans should change accordingly.

Listens actively - Is highly attuned to words and non-verbal communication. Employs effective Motivational Interviewing techniques to encourage juveniles and their families to speak candidly. Asks open-ended questions and listens non-judgmentally.

People-oriented - Genuinely cares about juveniles and their families, even if the behavior that led to juvenile justice system involvement is troubling. Wants what is best for juveniles and their families and communicates that with sincerity.

Purposeful - Is intentional; has a goal for each session. Is clear about what is expected and communicates these expectations with clarity. Provides juveniles with behavioral choices and is clear about the consequences of choices.


Reinforcing - Supports progress toward change. Believes that behavioral change is possible. Discusses skills and information enthusiastically, thereby encouraging engagement and hope on the part of juveniles and their families,

Respectful - Respects the tim7and effort of juveniles and their families. Treats individuals with dignity. Does not use name-calling or disparage the character of others. Focuses on the behavior not the person; Uses manners and civility, as if offenders were acquaintances.

Sense of humor - Is able to enjoy interactions with others and to make light of situations when appropriate. Recognizes that humor can be used effectively to reduce stress/conflict or shed light on a subject.

Strength-based - Identifies the strengths of juveniles and their families, and encourages them.to use their strengths to overcome barriers and accomplish goals. Recognizes that the strengths of juveniles and their families are often untapped because they don't always know how to apply them to current problems.

	-
SECTION 2: ASSESSMENT	-
	_
,	
Learning Objectives	
At the conclusion of this section, the participants	
will be able to: • Identify a client's top three criminogenic needs	
Summarize a client's risk and need using YLS data	-
Analyze YLS Part II to identify a pattern of need	
	-
a.	
Agenda	
Prioritization of Criminogenic Needs Analyzing YLS Data: Risk, Need, Contact Level	
YLS Part II: Pattern of Needs	_

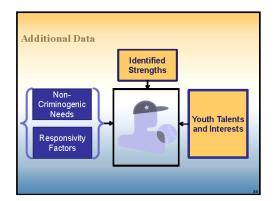


Review: Prioritization Top 4 Criminogenic Needs

(2,4,7,8 on YLS Part I):

- Family Circumstances/Parenting
- Peer Relations
- Personality/Behavior
- Attitudes/Orientation

Plus One: Prior and Current Offenses




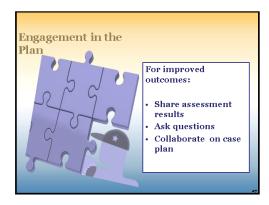
1	2













Learning Objectives

At the conclusion of this section, participants will be able to:

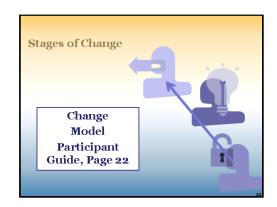
- Recognize and incorporate a strengths perspective in client interaction
- Explain the role of responsivity factors in formulating a successful and individualized plan
 Assist clients in identifying and accessing strengths
- Identify and address potential barriers when addressing a need
- $Match\ client\ strengths\ to\ competency\ development\ and\ goal$ achievement














Strength-Based, Solution-Focused Questions

Strength-Based, Solution-Focused questions are types of questions that can be used to deepen understanding of the situation and explore solutions, ultimately leading to faster change.

Past Success Questions:

By focusing on past successes, you can learn when the young person was functioning well enough not to engage in criminal behavior, with the goal of helping the young person draw on their successes so they can again function as a productive member of society.

It is empowering to the individual to realize that there was a period in his/her life when he/she was more successful than he/she feels now. It also identifies strengths for you to build upon.

- What has worked for you to avoid using drugs or alcohol?
- How have you refrained from the use of physical aggression in the past when you have been in a confrontation?

Notes: How, when, where, with whom, about what I might use a **past success question** to help identify strengths

Exception Questions:

Are there occasions in the person's life when their problems could have occurred but did not – or at least were less severe? Exception questions focus on who, what, when and where (the conditions that helped the exception to occur) - NOT WHY; exceptions should be related to goals.

- Are there times when you have been able to express your anger without hurting someone and if so what did it look like?
- When have you been able to manage your son's behavior and how did you do so?
- What happened one time when you overcame feelings of depression/anger/sadness?

Notes: How, when, where, with whom, about what I might use an **exception question** to help identify strengths

Scaling Questions:

Invite the young person to put their observations, impressions, and predictions on a scale from 0 to 10, with "0" being no chance and "10" being every chance. Questions need to be specific, citing specific times and circumstances.

- On a scale of 1 to 10, with 1 being not very much at all and 10 being as much as you can imagine, how confident are you about being able to do the tasks we listed in your case plan?
- What would help to move you one number higher on that scale?
- On a scale of 1 to 5, 1 being that it is a high priority and 5 being it is not a priority, how would you rank your priorities in resolving your current situation?

Notes: How, when, where, with whom, about what I might use a **scaling question** to help identify strengths

The Miracle Question:

The miracle question is the opening piece of the process of developing well-formed goals. It gives individuals permission to think about an unlimited range of possibilities for change. It begins to move the focus away from their current and past problems and toward a more satisfying life.

If a miracle were to happen tonight while you were sleeping and when you woke
up in the morning your life had changed, but you didn't know that it had changed,
you had to discover the change, what would you first notice would be different?

Follow-up Questions:

The interviewer further extends and amplifies the impact of the miracle by a series of questions designed to guide the person in exploring the implications of the miracle in his/her life.

- What will be the first thing you notice that would tell you that a miracle has happened, that things are different?
- What might others (mother, father, spouse, partner, siblings, friends, work associates, teachers, etc.) notice about you that would tell them that the miracle has happened, that things are different or better?
- Have there been times when you have seen pieces of this miracle happen?

Notes: How, when, where, with whom, about what I might use a **miracle question** to help identify strengths

Coping Questions:

Attempt to help the young person and/or their family shift their focus away from the problem elements and toward what they are doing to survive the painful or stressful circumstances. They are related in a way to exploring for exceptions.

- What have you found that is helpful in managing this situation?
- Considering how depressed and overwhelmed you feel, how is it that you were able to get out of bed this morning and make it to our appointment (or make it to work)?
- You say that you're not sure that you want to continue working on your goals. What is it that has helped you to work on them up to now?

Notes: How, when, where, with whom, about what I might use a **coping question** to help identify strengths

Indirect Questions:

Indirect questions invite the individual to consider how others might feel or respond to some aspect of his/her life, behavior, or future changes. Indirect questions can be useful in asking the person to reflect on narrow or faulty perceptions without the Probation Officer directly challenging those perceptions or behaviors.

- At the coming court hearing, what changes do you think the judge will expect from you?
- How do you think your family and friends will react when you make the changes we talked about?

Notes: How, when, where, with whom, about what I might use an **indirect question** to help identify strengths

(Kim Berg, I., & Kelly, S., 2000; Saleeby, D., 2006; and, Shulman, L., 2006)

Taking a Strength-Based, Solution Focused Approach Think-Pair-Share Worksheet

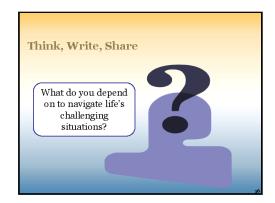
Directions: Apply these strengths-based, solution-focused concepts to a case scenario. First, read **Case Study 2** in the Appendix of the Participant Manual. Then, complete this worksheet. When you have finished, find a partner and compare and discuss your responses.

	compare and discuss your responses.
1.	For each identified Criminogenic Need, list the possible areas for strength exploration. Consider how those strengths can help to address areas of need.
2.	List anyone you think holds information surrounding those areas of need and strength.
3.	Select one identified area of potential strength/need. Develop one strength-based, solution-focused question for each person who might hold relevant information surrounding that area of need and/or strength.
4.	What Responsivity Factors are present? How might you accommodate them?
5.	Identify Responsivity Factors present in a case on your caseload. How have you addressed these factors?

Prochaska's and DiClemente's Change Model				
Stage	Description			
Pre-contemplation	Sees no need to change. At this stage, the person has not even contemplated having a problem or needing to make a change. This is the stage where denial, minimization, blaming, and resistance are most commonly present.			
Contemplation	Considers change, but also rejects it. At this stage, there is some awareness that a problem exists. This stage is characterized by ambivalence; the person wants to change, but also does not want to. They will go back and forth between reasons for concern and justification for unconcern. This is the stage where persons feel stuck.			
Determination	Wants to do something about the problem. At this stage, there is a window of opportunity for change: the person has decided to change and needs realistic and achievable steps to change.			
Action	Takes steps to change. At this stage, the person engages in specific actions to bring about change. The goal during this stage is to produce change in a particular area or areas.			
Maintenance	Making the change does not guarantee that the change will be maintained. The challenge during this stage is to sustain change accomplished by previous action and to prevent relapse. Maintaining change often may require a different set of skills than making the change.			
Relapse	Person slips or returns to the pre-change state. At times, the person might "slip" and not regard the setback as serious enough to be concerned, yet someone may be at risk. Relapse is a normal and expected part of the change cycle.			

(Prochaska, J.O., and DiClemente, C.C., 1984



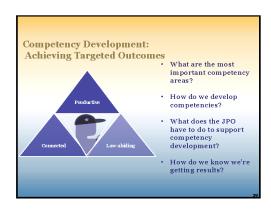


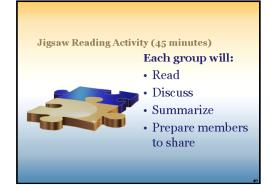
Learning Objectives

At the conclusion of this section, the participants will be able to:

- Explain competency development as defined by Pennsylvania's balanced and restorative justice framework
- Identify the five competency domains most relevant to juvenile offenders
- Revise a case plan to improve support of competency development
- Cite at least two ways a JPO can actively support a juvenile in developing competencies
 Use the case plan to discuss and address competency development with a client







Domain	Skills	Goal
1. Pro-social	Problem-solving Impulse control	Positive social interactions Reduced conflict
2. Academic	Study skillsLearning skillsBasic 3R's	 Positive school performance Diploma/GED
3. Workforce Development	Get and keep a jobAdvance in jobTech skills	Self-sufficiency
4. Independent Living	Basic life skillsBudgetingHealth and Housing	Self-sufficiency
5. Moral Reasoning	Right vs Wrong Values clarification Purpose	 Good decision- making Develop values

Treatment ≠ Competency Development Treatment Competency Development Employs clinical techniques Delivered by trained professionals Remedy disorders Goal is control, not competence Not all youth need or can benefit from treatment Treatment ≠ Competency Development Skills acquisition Delivered via multiple avenues, experiences Goal is competence: proficiency and continued progress All young people can benefit from competency development activity



Unlocking Potential: Advancing Youth Competencies • Skills training Skills practice • Experiences Relationships · Pro-social groups Services and Supports

Limitations: We Can't Do It All

- Time: competency development is a process
- Focus must be on meeting realistic system goals
- · Not our responsibility alone: other systems must also participate

Key Questions:

What best serves the youth and the case plan, given time constraints?

What connections to people and systems can be supported through goal-setting?

Supporting Competency Development

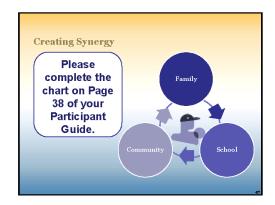
The Juvenile Justice System's Role:

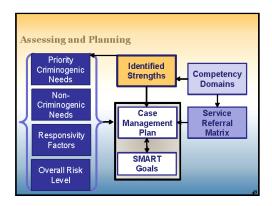
"to facilitate efforts that "to facilitate efforts that advance youths' competencies so that offenders are less likely to take part in antisocial, delinquent behaviors and better able to become productive members of their communities."

The JPO's Role

- Assess • Plan
- Connect
- Oversee
- Motivate · Document

_				
_				
_				
_				
_				
_				







Think, Write, Share

Directions: Read the prompt displayed by the instructor. In the space below, write your response. No one is going to read your response but you, so don't worry about neatness, spelling, or the finer points of writing. Just get your ideas down. Write until your instructor calls time. Then, we'll discuss the thoughts you captured.

Learning Objectives for Section 4: Developing Competencies

At the conclusion of this section, the participants will be able to:

- Explain competency development as defined by Pennsylvania's balanced and restorative justice framework
- Identify the five competency domains most relevant to juvenile offenders
- Revise a case plan to improve support of competency development
- Cite at least two ways a JPO can actively support a juvenile in developing competencies
- Use the case plan to discuss and address competency development with a client

Jigsaw Reading Activity: Competency Development

Directions: Your task is to develop the expertise of every member of your group in the content assigned, so that every member of the group is able to summarize it for others. Take the following steps:

- 1. Together, read and review the material assigned to your group.
- 2. Make sure you understand all of the material. Ask questions about and work through anything that is not clear.
- 3. Answer the questions below. This is the information you will share. Make sure you are each able to communicate the information to others. You may wish to take notes.
- 4. If time remains, practice delivering the information so that you will feel comfortable and confident

Summarization Guide:

- 1. Direct your peers to the pages in the participant guide that present this information.
- 2. Give a brief presentation of the key points. Try to give some examples to show when and how this information can be useful to a JPO and impact a youth's outcomes.
- 3. Relate the information to the YLS and to writing a quality case plan.
- 4. Are any of these elements more challenging or easier to employ than others? Which and why?
- 5. What questions, if any, does this information raise?

Reading 1: The Five Domains of Competency

Competency development is the process by which juvenile offenders acquire the knowledge and skills they need to become productive, connected, and law-abiding members of their communities.

These fall into five basic domains or skill areas:

- 1. **Pro-Social Skills** help adolescents increase their chances of navigating their interactions with others. Goals for this domain include better social interactions, problem-solving, and impulse control.
- **2. Moral Reasoning Skills** help adolescents to understand how their thinking, values, and choices affect their behavior and recognize thought processes that rationalize negative behaviors. Efforts to strengthen skills in this domain involve teaching young people principles to live by and guidelines for making good choices. The goal is making the right decisions for the right reasons.
- 3. Academic Skills include basic reading, writing, and math skills as well as general study and learning skills that help adolescents improve their chances of having a successful educational experience. Although the juvenile justice system is not responsible for "fixing" failing students or failing schools, it should take responsibility for advocating on behalf of offenders with educational gaps. Goals for this domain include catching up with peers in school and advancing to the highest possible level of academic achievement.
- **4. Workforce Skills** help older teens improve their chances of being economically self-sufficient after schooling is completed. This domain includes a set of general skills for getting jobs, keeping jobs, and achieving promotions, as well as specialized skills needed for particular types of jobs. The goal for this domain is economic self-sufficiency.
- **5.** Independent Living Skills help older teens, particularly those coming out of placement/foster care who are unable to return home, to improve their chances of living successfully on their own. Skills in this domain relate to such things as money management and budgeting, educational and career planning, and knowing how to get financial aid, housing assistance, and medical insurance. The goal for this domain is self-sufficient living.

Excerpted from:

Reading 2: Six Things Juvenile Probation Must Do

Probation departments, working under the direction of juvenile courts, play a central role in advancing competency development. Though that role may vary from case to case, juvenile probation officers should, at a minimum, do the following six things for every delinquent youth, whether the youth is placed on probation or ordered into a residential program:

- **1. Assess.** Conduct a structured assessment across all five domains for the purpose of identifying competency development strengths and needs (especially those closely associated with the juvenile's offending behavior).
- **2.** *Plan.* Develop a supervision plan based upon the assessment results. Clearly state expectations regarding the competency development goal and identify specific activities that each party (juvenile, parent, probation, provider) will engage in pursuant to the goal. Explain criteria for success or failure, how the youth's progress will be monitored, and consequences for noncompliance.
- **3. Connect.** Provide opportunities to practice and demonstrate new skills (e.g., community service projects) and make connections with pro-social adults and peers and community groups (e.g., mentoring, clubs, church groups). Identify services and supports in the community that will facilitate mastery of skills and make referrals to them.
- **4.** Oversee. Monitor participation and progress and make adjustments as needed.
- **5.** *Motivate.* Encourage and support individual's participation in the selected skill-training curriculum and reinforce learning. Apply incentives and sanctions to reinforce accountability.
- **6. Document.** Record intermediate outcomes at case closing.

Reading 3: Skill Practice

Tell, Show, Do: 8 Steps in Effective Skill Training

The primary activity used to advance competency development is skill training. Effective skill training programs incorporate the following trainer techniques:

- Present the idea: Sell the benefits of using the skill.
- Modeling: Demonstrate/exhibit use of the skill and verbalize own thinking process when arriving at a decision on how to behave.
- Role-play/Guided practice: Engage adolescents in active, experiential learning along with time to reflect on their experiences and discuss how the concepts being presented apply to their own lives.
- **Corrective feedback:** Help trainees identify what they did well in the role-plays and what aspects of their skill production need to be changed or improved.
- **Generalization training:** Help trainees identify a variety of settings or situations where the skill can be used.
- Coaching: Encourage and remind trainees to use a specific skill in a specific situation, follow-up to see how things went, and re-teach a point or principle as necessary.
- Reinforcement/Consequences: Hand out positive reinforcement so that prosocial behavior will be repeated in the future. Reinforcers can be tangible (money, material goods, or participation in recreation, sports, cultural activities) or social (attention, encouragement and praise).
- Recycle learning: As necessary, model the skill and have youth role-play skill with feedback.

Skill training programs cannot be done off-the-cuff or haphazardly. They should be research-based and developed or adapted for an at-risk or delinquent population. They should employ a curriculum/manual/tool designed to improve a specific skill or set of skills and be conducted over several sessions of an hour or so in duration. Finally, skill training programs must be delivered with integrity—competent and qualified staff must be trained to deliver the curriculum and supervised to ensure fidelity to it.

Excerpted from:

Developing Competencies Reading 4: Outputs and Outcomes: Measuring Competency Development

If the juvenile justice system is to take its full measure of responsibility for competency development, it must begin by consistently measuring its own performance and the results it achieves. For this purpose, measurement at case closing—the point of service termination, at which the direct and immediate effect of service delivery is knowable and relatively easy to document—makes the most sense. One basic kind of competency-related information that must be collected at case closing is *output* information. Outputs include any skill-building or reinforcing activities engaged in while under supervision. A probation officer recording outputs related to competency would indicate:

- (1) Whether individual juveniles were assessed with respect to each of the five competency domains described on page 10,
- (2) Whether activities addressing needs in any of these domains were included in the case plan, and
- (3) Whether those activities were partially or successfully completed.

Probation departments must also collect **outcome** information at case closing. Outcomes include all goal-related results, at least as far as they can be known as of the time a case is closed. Specifically, probation officers should document evidence of goal attainment—the degree to which an offender is leaving the system more competent in terms of being productive, connected and law-abiding.

- Indicators of productivity at the time of case closing would include the juvenile's attending school and passing, attending a GED preparation or alternative education program, participating in vocational training, working or actively seeking work.
- Indicators of connection with the community would include such things as active engagement with a mentor, positive peer group, club or other organized school or community group or activity.
- Indicators of being law-abiding would include having completed the term of supervision without new adjudications, convictions or pending court cases.

Excerpted from:

The 5 Competency Domains Most Relevant to Juvenile Offenders					
Domain	Skills	Goal			
1. Pro-social	Problem-solvingImpulse control	Positive social interactionsReduced conflict			
2. Academic	Study skillsLearning skillsBasic 3R's	Positive school performanceDiploma/GED			
3. Workforce Development	Get and keep a jobAdvance in jobTech skills	Self-sufficiency			
4. Independent Living	Basic life skillsBudgetingHealth and Housing	Self-sufficiency			
5. Moral Reasoning	Right vs WrongValues clarificationPurpose	Good decision-makingDevelop values			

This page intentionally left blank.

Case Planning Support

Competency Domains	Correlated Skills	Development Goals
1. Pro-social	Problem-solvingImpulse control	Positive social interactionsReduced conflict
2. Academic	Study skillsLearning skillsBasic 3R's	 Positive school performance Diploma/GED Work readiness
3. Workforce development	Get a jobKeep a jobAdvance in a jobTechnical skills	Self-sufficiencyStability
4. Independent living	 Basic life skills Budgeting and money management Health Housing 	Self-sufficiencyStability
5. Moral reasoning	Right versus wrongValues clarificationPurpose and direction	Good decision-makingValues development

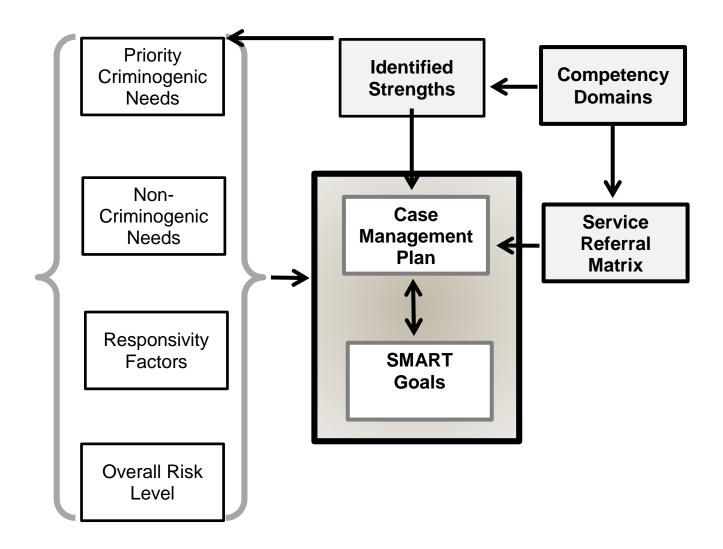
Client Responsivity Factors		
General Resulting challenges common in offenders		
Gender Age (developmental vs chronological) Intelligence/Functional Ability Motivation Mental Health	Poor social skills Inadequate problem-solving skills Concrete-oriented thinking* Poor verbal skills	
Culture	*As opposed to abstract thinking: unable to generalize	

Supporting Competency Development			
Competency Domain	Associated Skills	JPO Roles, Actions, Strategies, Resources	
Pro-social	Problem-solvingImpulse control		
Academic	Study skillsLearning skillsBasic 3R's		
Workforce Development	Get and keep a jobAdvance in jobTech skills		
Independent Living	Basic life skillsBudgetingHealth and Housing		
Moral Reasoning	Right vs WrongValues clarificationPurpose		

Directions: Use this chart to note go-to services, supports and activities for each of the five competency domains.

Endeavor to promote linking youths to people and organizations in the community, to emphasize opportunities to practice associated skills, and to create possibilities for youth to assume the role of service provider in addition to being a service consumer.

Assessing and Planning (YLS Parts I-VI)



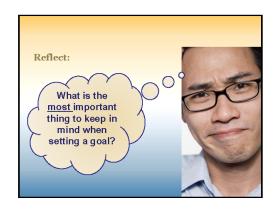




Learning Objectives

At the conclusion of this session, the participants will be able to:

- Assess prioritized needs and identify options for addressing them
- Prepare for a collaborative goal-setting session
- Break a priority goal down into several sequential and achievable SMART steps

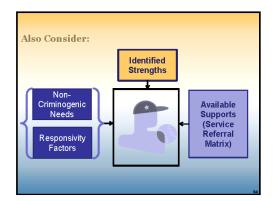


Review: Prioritization

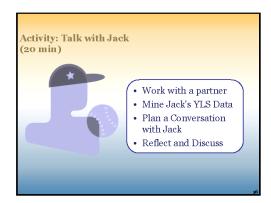
Top 4 Criminogenic Needs (2,4,7,8 on YLS Part I):

- Family Circumstances /Parenting
- Peer Relations
- Personality/Behavior
- Attitudes/Orientation

Plus One: Prior and Current Offenses

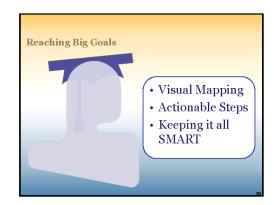


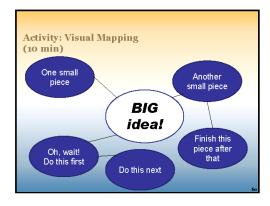
















Resources

- Torbet, P. and Thomas, D. (2005). Advancing Competency Development: A White Paper for Permsylvania. Pittsburgh, PA: National Center for Juvenile Justice.
- YLS/CMI User's Manual

Section 5: Goal-Setting

Activity: Talking with Jack

Directions: Work with a partner. Review Case Study 2 in the Appendix of the

Participant Guide (Jack). Review Sections I-IV of Jack's YLS. Identify and list Jack's top three criminogenic needs. Review Part VI of Jack's YLS, the

Case Management Plan. Which needs do the three existing goals

address?

Jack is making good, consistent progress and can handle some additional structure and activity. Select an appropriate area of need to address. Determine what other information you need to consider to foster Jack's continued development and connections to people and community.

Use the nine-step **Collaborative Goal-Setting Worksheet** that follows to plan a conversation with Jack, to discuss his competency development, and to work with him to come up with a fourth goal for his case management plan.

Reflect and discuss with your partner upon completion of this activity. How did your planning go? Do you feel ready to engage Jack in a conversation? Do you have any concerns? Prepare to share your perspective about this process with the group at large. What did you learn? How will you use it?

Jack's top three criminogenic needs:
1. 2.
3.
Other important information to consider:

Collaborative Goal Setting Worksheet

Remember: Case Planning is a PROCESS and it begins with the assessment results and continues throughout the period of Probation.

Step One: Review the results of the YLS Part II and Part III of the Jack case study.

Step Two: List the Criminogenic Needs, the strengths and the Core Competencies deficits in this case.

Step Three: Prioritize the criminogenic needs in terms of those which are most likely contributing to criminal behavior. Look to see how the Core Competencies are included in this criminogenic need.

Step Four: Prepare your assessment feedback to the youth beginning with all the areas of strength.

Step Five: Offer the youth a choice between two or three of the prioritized criminogenic needs to begin working on.

Step Six: When the youth decides which area he/she would like to work on, ask them to start to brainstorm a list of activities that would help accomplish the goal. The PO can also add items to the "brainstorm list".

Step Seven: When the PO and the youth have exhausted all ideas, ask the youth to circle three of the activities he would like to accomplish before the next appointment.

Step Eight: Write the goal and the SMART action steps and have the individual sign and keep a copy that will be brought to the next appointment with the PO. The PO will bring back the information and enter it into JCMS.

Optional: Step Nine: When the goal and action steps are complete, ask the youth "On a scale of 1 to 10 how important is the accomplishment of this goal to you?" and "On a scale of 1 to 10 how confident are you that you can do these activities before we meet again?" (This is something which is discussed in the strength based section of training. It is offered as a strength based question in the participant guide, page 18. This is commonly referred to as a "scaling question and is founded in Motivational Interviewing).

SMART Goals Exercise

Directions: After your group is assigned a goal, use the flip chart paper to record your group's SMART action steps/activities.

Action steps/activities should address the following:


- a formal program (ART, T4C, BITS, Carey Guide etc.) if one is available and appropriate;
- something the youth can physically do (make a list... keep a journal... talk with mom... any homework assignment); and
- involve someone in the youth's life who is pro-social (grandma, Uncle or Aunt, neighbor).

Obviously this will not be possible in ALL cases but we should strive to include steps/activities from those three areas in our work with youth and their families.

Example:

Goal: Learn to control my anger

- 1. Attend and participate in ART class on Tues and Thursdays at 6:00pm in the next two weeks. (an example of a formal program)
- 2. Write down times during the next two weeks when someone made me angry and I didn't lose it and bring list to the next appointment with the PO (strength based activity for the youth to do)

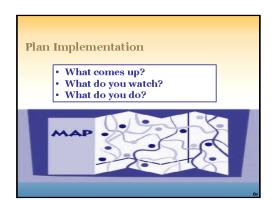


Learning Objectives

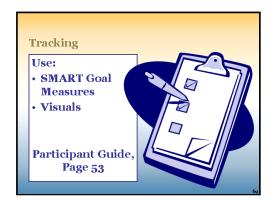
At the conclusion of this section, participants will be able to:


- Employ a service matrix to select interventions supporting competency development
- Identify competency development tools and techniques to use in meetings with a client
- Update and coordinate services and support in response to change in a client's risk/need

Section 6 Agenda Dynamic Planning Tracking Supports Assess and Adjust
















Learning Objectives for Section 6: Monitoring and Support

At the conclusion of this section, the participants will be able to:


- Employ a service matrix to select interventions supporting competency development
- Identify competency development tools and techniques to use in meetings with a client
- Update and coordinate services and support in response to change in a client's risk/need

<u>Tracking Plan Implementation</u> <u>and Progress</u>

Progress can be captured using many methods. Consideration should be given to what works best for you, the young person, and their family. Below are examples of methods to track plan follow-through and progress.

Calendar:

A calendar serves as an excellent visual tool. It allows team members to record their tasks on a day-to-day basis and to check them off when they are completed.

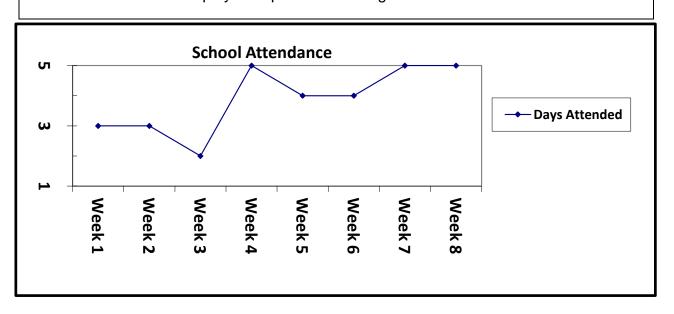


- Scaling Journal: In the example on the next page, the first column represents the
 day of the week. The next column represents the rating scale.
 The third column offers a place for the monitor of progress to
 offer comments about the circumstances surrounding the rating
 given.
 - This example monitors a youth with recurring behavioral issues. A willing parent could track, on a scale from one to five, with one being a good day and five being a bad day, what happened on a daily basis. This allows the team to assess for cause and effect relationship (i.e. what trigger might have caused a high or low rating on a given day).

		Scaling Journal
		Title: Tim's Behavior
Day of the Week	Scale (1-5)	Details
Sun.	1	Tim had a great day today. He didn't act up at all. His dad took him fishing.
Mon.	4	Tim was bouncing off the walls. He refused to take his meds. I couldn't control his behavior no matter what I did. I tried yelling at him, sending him to his room, and took away his PlayStation – nothing worked!
Tues.	2	Tim had a pretty good day today. I let him play PlayStation all day long. He only gave me an attitude once when I told him that he had to stop playing PlayStation to clean his room. But, he did it anyway.
Wed.	3	Tim refused to take his meds again today. It was a repeat of Monday.
Thurs.	3	Tim took his medication but was still acting out. It was raining outside and Tim wouldn't leave me alone. He wanted to have a friend over, but I told him that he couldn't because I wasn't feeling well. He got angry, threw a fit, slammed his door and stayed in his room all day.
Fri.	1	Tim got to go over to a friend's house for the day. It was a great day!

• Line Graph:

A line graph is a great way to portray progress. In the example that follows, one axis represents the days of school attended per week and the other axis represents the weeks of school. Measures are plotted on the graph and connected with a line that displays the pattern of change over time.



Is the Plan Working?

To be successful, team members will need to check in regularly to review progress and make sure that the plan is still working or if changes need to be made. The following questions can help you with these decisions.

- Do we have the right plan to meet the young person's needs? If not, what needs to change? How does it need to change?
- Are we focused on the right need first?
- Do we fully understand the Responsivity Factors as they relate specifically to this young person?
- Have we considered/addressed court dates and other timeframes? How do they affect the plan?
- Do we need more time? If so, why?
- Do we have the supports (family, friends, church, teachers, counselors, etc.) and resources (money, transportation, etc.) that we need to make the plan work? If not, what needs to be done?
- If we have supports and resources, are they the right ones and are they being used effectively?
 If not, what do we need to do to use the resources we have and/or find others?
- Is everyone on the team (service providers, child welfare agency, family, others) focused on helping us make the plan work? If not, what do we need from them?
- Is everyone telling us what we need to know? Are they updating us along the way or only at the last minute? If not, who do we need to talk to and what do we need from them? Have we learned anything new that would help us make the plan work? If so, how do we include what we learned?
- Are we meeting often enough to talk about how the plan is going? If not, what do we need to do
 to make sure that we are meeting often enough?
- Is everyone who needs to be at the meetings coming to the meetings? If not, what do we need to do to get them there?
- Does everyone on the team feel like he or she is an active member? If not, what needs to change?
- How are we keeping track of our progress? Is our monitoring method detailed enough to let us see our growth and what affected it?
- Who needs to know about our progress?

What other	thoughts	do we	have?
------------	----------	-------	-------

0	
0	
0	
0	

Jack's Progress

Congratulations! Based on the work you have done with Jack surrounding education and peer relations, he has shown marked improvement. Based on his improvement and what we have learned to this point, we need to reassess the status of his case plan and make adjustments, if appropriate. Read the following new information about Jack and, considering everything you have learned today, respond to the questions following the new information.


Jack's school attendance has shown marked improvement. He has only been absent two days in the past month. Teachers have reported seeing Jack socialize more with two boys in his class. While his academic performance has not significantly improved, teachers have noted some improvement. He still does not spend much time with friends outside of school, but is not hanging out with the peer with which he committed his offenses.

1. Based on the update about Jack, is there any additional information you would

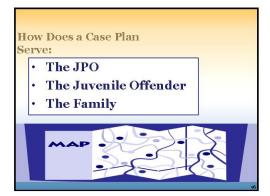
Answer the questions below:

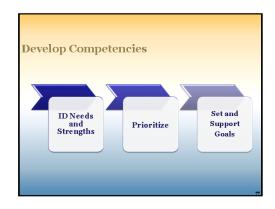
make?

	like to gather? If so, from whom, and how will you obtain that information?
2.	How will you proceed with Jack's plan? What would you change, and how?
3.	Do you believe there to be any improvement in regard to Responsivity Factors? If so, how will you capitalize on the improvement? What adjustments will you

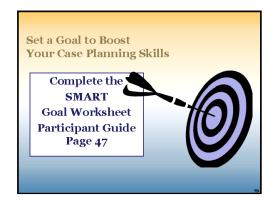













Review Learning Objectives

Are you now able to:

- Explain the way a good case plan addresses the components of restorative justice: Accountability, Community Safety, and Competency Development
- Use the case plan as a framework for conversation with clients and families
- Collaborate with a juvenile to set goals related to a prioritized criminogenic need
- Utilize a service matrix to select individualized support



Chapter 3 Interpretation and Use

This chapter describes the main steps in the interpretation of the YLS/CMI results, followed by three case studies. For each case study, the interpretation of the YLS/CMI results is described in detail.

Main Interpretive Steps

The YLS/CMI is designed to assist the caseworker in assessing risk and needs in the client and in developing a case plan.

Step 1: Examine the risk/need level and the total risk/need score

The specific items in the eight domains of risk/need are identified in Part I of the YLS CMI, and the risk/need level for each domain and the total risk need score are identified in Part II. The risk need level and the total risk/need score provide an overall estimate of the risk for continued criminal activity by the youth. The normative data provided in appendix D can also aid in this interpretation, since this data shows the percentage of youths in the normative sample with scores lower than the individual. If, for example, the youth's total risk score is at the 30° percentile, then his or her total score was higher than 30% of those in the normative sample. It is important to remember that the normative data are based on a specific sample of juvenile offenders. Consequently, it might be important to develop normative scoring systems that are more relevant to the youths being interviewed. Also, it is important to make use of the professional override (Part IV) if medification is required to the level of risk/need assigned to the youth.

The client's overall level of risk and need determines the level of supervision (Part V) and the appropriate intensity or extent of programming (Part VI). The latter should be consistent with the Risk Principle of Case Classification.

Step 2: Examine the levels of risk/need

After the risk/need levels and total risk/need score are identified in Part II, the levels of risk/need are summarized in a convenient table. Appendix D contains normative data for evaluating the level of risk/need for a youth, relative to the normative sample. Remember that the risk/needs identified in Part I might be modified by the professional override provided in Part IV.

The goals and the means of achieving those goals, identified in Part VI, should be a direct reflection of the specific risk/need items identified in Part I. This is consistent with the Need Principle of Case Classification. In addition, the case plan that is developed should reflect the strengths identified in Part I.

Step 3: Examine other needs and special considerations

Other needs and special considerations, identified in Part III of the YLS/CMI, should be carefully examined. The effects of an intervention can be modified by the characteristics of the youth and by the particulars of his or her circumstances. These considerations might have a bearing on the means used for achieving the selected goals, consistent with the Responsivity Principle of Case Classification.

Remember that the purpose of the YLS/CMI is to aid the professional in formulating and managing a case plan. It is not designed to dictate decisions or replace professional judgments. Final decisions about the client must rest with the professional responsible for the youth.

Case Study 1*: Low Risk

The subject of the first case study is Sally, a 15-year-old female. Parts 1–IV of the YLS/CMI results for Sally are illustrated in Figures 3.1 to 3.4.

Reason for the YLS/CMI Assessment

To aid the disposition decision, the Family Court Judge has directed that a pre-disposition report be prepared. The YLS/CMI forms the basis for this report.

Sources of Information

The YLS/CMI was completed on the basis of information from the following sources: an interview with the mother and father, a telephone interview with the school principal, an interview with the victim, and a 2-hour interview with Sally.

*The case studies exemplify YLS CMI usage, but the case data are a composite and the clients as named are fletitious.

Youth Level of Service/Case Management Inventory (YLS/CM-)

Background

Sally is a 15-year-old youth convicted of one count of assault. The conviction relates to a fight Sally had with another girl after school. She admits to initiating the fight and says it was in response to the victim teasing her about her weight. The victim suffered a cut to her lip and a loosened tooth. Sally accepts responsibility for her actions and appears to express genuine remorse. She has apologized to the victim and her parents and has recently become friendly with the victim (e.g., they went shopping together). The fighting was an uncharacteristic act for this young woman and seems to relate in part to the distress she is experiencing over the break-up of her parents.

Interpretation of Results

1. Prior and Current Offenses/Dispositions

This is the first contact Sally has had with the justice system. As noted, the conviction relates to an assault on another young woman.

2. Family/Parenting

Sally is the youngest of three children. The two older boys have never been involved in antisocial activities, and the three siblings relate well to one another. Sally's mother is a nurse who works part-time and her father is manager of an appliance store. Sally's mother and father separated three months ago. The separation is reasonably amicable and was not preceded by major conflicts. Sally's parents mutually decided to go their own way. No formal custody arrangements have been made, and the children seem free to move back and forth between their parents, although their mother is the primary caregiver.

Both the mother and father care about the welfare of the children and appear to make every effort to provide support. However, Sally was surprised by the separation and she has reacted badly to it. She became quite depressed. Her parents consulted the family physician who prescribed a mild anti-depressant, although Sally decided she didn't want the medication. Sally was also counseled by the family's pastor. She seemed to be coming out of the depression, although she was still often in a "bad mood," which seemed to account for her lashing out at the victim.

Sally and her parents are meeting with the pastor, and Sally seems to be coming to terms with the separation. Her parents and teachers report that she is returning to her usual cheerful self.

3. Education/Employment

Sally has always performed well in school. She relates well to other students and she is involved in school activities. Her performance deteriorated in the weeks after her parents' separation and she became uncharacteristically withdrawn. However, the situation has now improved and there are no current concerns about her schoolwork. The school took no action on the assault because it did not occur on school property.

4. Peer Relations

Sally has always been a popular girl with a wide range of positive relationships.

5. Substance Abuse

Sally reports that she drank two beers twice at parties. She has never used illegal drugs and has no interest in experimenting with them. Drag use is not an issue in her circle of friends.

6. Leisure/Recreation

Sally has always been involved in youth activities at her church and is an avid floor hockey player.

7. Personality/Behavior

With the exception of the assault associated with the current conviction, Sally has no history of aggressive behavior. She is widely regarded as an intelligent, mature, and well adjusted young woman.

8. Attitudes/Orientation

Sally's orientation reflects the positive values and beliefs of her family. She recognizes that her recent actions have caused pain to the victim, the victim's family, and her own family, and she is willing to accept help to get her through this difficult time.

F	igure 3.1
	S/CMI Form Part I
•	
YL	S/CMI
By Robert D. Hoge, Ph.D., D. A. An-	drews, Ph.D., & Alan W. Leschied, Ph.D.
The same way of make and fitteds.	
Name of Assessed: Sally	Gender: M (F) Age: [S
	Management of the second secon
Date of Birth: 02 / (/ / 1987	Today's Date: 05 / (5 / 200)
Part I: Assessment of Risks and Needs	mm dd yyyy
	outes of juvenile offenders and their situations relevant
	ogramming. Within each subscale, use an "X" to mark all ite
that apply to the juvenile being assessed. If the subsc	cale is considered to be an area of strength for the juveni
indicate with a checkmark ✓ in the "Strength" box. The	items are explained in Appendix A of the User's Manual.
1. Prior and Current Offenses/Dispositions:	Comments:
The same of the sa	First offense (assault)
a. Three or more prior convictions	Indi birnije ("wati")
b. Two or more failures to comply c. Prior probation	
d. Prior custody	
e. Three or more current convictions	Source(s) of information:
	Parents; youth
2. Family Circumstances/Parenting:	I de col . o l don't
2. Fainity Circumstances/Farenting:	Comments:
a, Inadequate supervision	Positive and supportive family environment Recent parental separation
b. Difficulty in controlling behavior c. Inappropriate discipline	Recent parental separation
d. Inconsistent parenting	duseuk)
e. Poor relations (father - youth)	Source(s) of information:
f. Poor relations (mother - youth)	and the same than the sale to be seen that a seen
Strength	Note that the second se
3. Education/Employment:	Comments:
a. Disruptive classroom behavior	No performance / behavior problems
b. Disruptive behavior on school	No performance / behavior problems Participates in activities
c. Low achievement	Well liked
d. Problems with peers	Water-Mil
e. Problems with teachers f. Truancy	Commence of the Commence of th
g. Unemployed/not seeking	Source(s) of information:
employment	School; parents
Strength	The second secon
4. Peer Relations:	Comments:
a. Some delinquent acquaintances	The second secon
b. Some delinquent friends	
c. No/few positive acquaintances	Sent of Control of Control of Control
d. No/few positive friends	Source(s) of information:
Strength	Parents; youth
	TAIRNIS (YOULY

Reprinted from *Youth Level of Service/Case Management Inventory (YLS/CMI) User's Manual* (9-29), by R. D. Hoge & D.A. Andrews, North Tonawanda, NY: Multi-Heath Systems, Inc. Copyright [2006] by Multi-Health Systems, Inc. Reprinted with permission.

Youth Level of Service/Case Management Inventory (YLS/CMI)

Figure 3.2 Sally's YLS/CMI Form Part I (Continued)

YLS/CMI

By Robert D. Hoge, Ph.D., D. A. Andrews, Ph.D., & Alan W. Leschied, Ph.D.

Within each subscale, use an "X" to mark all items that apply to the juvenile being assessed. If the subscale is considered to be an area of strength for the juvenile, indicate with a checkmark \checkmark in the "Strength" box.

Part I: Assessment of Risks and Needs (Continued)

5. Substance Abuse:	Comments:
a. Occasional drug use	
 b. Chronic drug use 	
c. Chronic alcohol use	
d. Substance abuse interferes with life	П
e. Substance use linked to offense(s)	Source(s) of information:
Strength	Parents; youth
6. Leisure/Recreation:	
•	Comments:
a. Limited organized activities	Active girl
b. Could make better use of time	Interest in sports and church activities
c. No personal interests	Image in Shorts are charest actioning
	Source(s) of information:
Strength	Parents; youth
7. Personality/Behavior:	Tarens, yours
Transmitty, actuality	Comments:
a. Inflated self-esteem	Recent depression over parents' break-4,
b. Physically aggressive	other was intelligent parents ofthe af
c. Tantrums	otherwise intelligent
d. Short attention span	Mature young woman
e. Poor frustration tolerance	
f. Inadequate guilt feelings	Source(s) of information:
g. Verbally aggressive, impudent	
S and a sound and an a sound a	Parents; school; victim
Strength	
8. Attitudes/Orientation:	Comments:
a. Antisocial/procriminal attitudes	Displays prosocial values and beliefs; willing to accept help
b. Not seeking help	Sisterial states and octars,
c. Actively rejecting help	WILLIAM TO ACCEPT NEW
d. Defies authority	H- 1
e. Callous, little concern for others	Source(s) of information:
er canous, muc concern to outers	
Strength	Parents; youth

MHS Copyright © 2002, Multi-Health Systems Inc. All rights reserved. In the U.S.A., P.O. Box 950, North Tonawanda NY, 14120-0950 1-800-456-3003. In Canada, 3770 Victoria Park Ave., Toronto, ON M2H 3M6, 1-800-268-6011. Internationally, +1-416-492-2627. Fax., +1-416-492-3343 or 1-888-540-4484.

				Figure 3.3				
			Sally's	YLS/CMI For	m Part II			
			,	YLS/CM	11			
	By Robert	D. Hoge. I			Ph.D., & Ala	an W. Lesch	nied, Ph.D	
Part II. S.	ımmary of				, 64 /110			
	al number of it			vithin each	subscale and i	mark the risk	level for eacl	h Then sun
the number	of Xs in Colum	nn A and in	Column B. Us	e the combi	ned total to co	omplete the C	verall Total F	Risk Level, a
the bottom of summary.	of the page. Ch	neckmarks i	n the boxes la	belled "S" ii	idicate a stren	igth. The tabl	e below can l	be used for
Scores	Prior and	Family	Education	Peers	Substance	Leisure/	Personality/	Attitudes/
Low	Current Offenses	1	1	1	Abuse	Recreation	Behavior	Orientation
Moderate								
High Strength			-	V	-			-
		C	olumn A Colu	ımn B				
l. Prior and	Current Offer			anni B				
	Risk Leve			5.	Substance A	buse		
	Low (0)	- V			k Level:	1		
	Moderate				v (0) [derate (1-2) [<u> </u>		
	High (3-5)				h (3-5)	=		
				s		_		
2. Family	Circumstan	ces/Parenti	ng		Leisure/Recre	eation		
	Risk Leve	l: _/			k Level: v (0)	1		
	Low (0-2) Moderate	(3-4)			derate (1)	7		
	High (5-6)			Hig	h (2-3)			
				7.	Personality/B	ehavior		
			V	Ris	k Level:	-/		
	3. Education	/Employme	nt		v (0)			
	Risk Leve	el:			derate (1-4) [h (5-7)	4		
	Low (0)	<u> </u>				_		
	Moderate High (4-7)	bood						
		П		V				
					Attitude-10	autatio-		
					Attitudes/Ori	entation		
					k Level:	√		
			0		derate (1-3)	ī .		
	4. Peer I	Relations		Hig	h (4-5)			
	Risk Leve	el:		1	0	overall Total	Risk Level:	
	Low (0-1)	V		-				- [
	Moderate High (4)	(2-3)			Sum of Colur	nn A and Col	umn B Totals	- 0
	riigii (4)				Low: (0-8)	✓	Moderate: (
			V		High (23-34)		Very High (3	55-42)
	c	Column A Total	0		mn B tal			

Reprinted from *Youth Level of Service/Case Management Inventory (YLS/CMI) User's Manual* (9-29), by R. D. Hoge & D.A. Andrews, North Tonawanda, NY: Multi-Heath Systems, Inc. Copyright [2006] by Multi-Health Systems, Inc. Reprinted with permission.

			Figure 3.4 Sally's YLS/CMI Form Part III		
			YLS/CMI		
	By Robert D. Hoge, I	'n.D.	, D. A. Andrews, Ph.D., & A	lan	W. Leschied, Ph.D.
Part III: As	sessment of Other	Need	ls and Special Considerat	ion	5
. Family/Par	ents				
			Financial/Accommodation Problems Uncooperative Parents Cultural/Ethnic Issues Abusive Pather	9	Abusive Mother Significant Family Trauma (specify): Farents Separated Other (specify):
omments:					
					No depate (1-2)
. Youth					
Learning Di- Underachier Poor Proble	sability ence/Developmental Delay sability vement m-Solving Skills nysical/Sexual Abuse eglect		Inappropriate Sexual Activity Racist/Sexist Attitudes Poor Social Skills	0000000	Third Party Threat History of Sexual/Physical Assault History of Assault on Authority Figures History of Weapons Use History of Fire Setting History of Escapes Protection Issues Adverse Living Conditions Other (specify):
Victim of Ph Victim of No Shy/Withdra	nysical/Sexual Abuse eglect awn	0	Engages in Denial Suicide Attempts		Protection Issues Adverse Living Conditions Other (specify):

Reprinted from *Youth Level of Service/Case Management Inventory (YLS/CMI) User's Manual* (9-29), by R. D. Hoge & D.A. Andrews, North Tonawanda, NY: Multi-Heath Systems, Inc. Copyright [2006] by Multi-Health Systems, Inc. Reprinted with permission.

Interpretation and Use

Case Study 2*: Moderate Risk

The subject of the second case study is Jack, a 14-year-old male, convicted of three counts of breaking and entering and theft. Jack's YLS-CMI results are illustrated in Figures 3.5-3.11.

Reason for Assessment

To aid the disposition decision, the Family Court Judge has directed that a pre-disposition report be prepared. YLS CMI forms the basis for this report.

Sources of Information

The YLS/CMI was completed on the basis of information from a review of file information encluding prior probation and police reports), an interview with Jack's mother, telephone interviews with the school principal and two teachers, an interview with Jack's previous probation officer, and a 2-hour interview with Jack.

Background

Jack is a 14-year-old youth convicted of three counts of breaking and entering and theft. He has seven prior convictions for similar offenses and has served two periods of probation. He has not been in custody. Unlike previous offenses, the current ones were carried out in association with another youth. Jack admits to the crimes but has no explanation for his actions, Jack was generally friendly and cooperative during the interview, although reluctant to reveal information.

Interpretation of Results

1. Prior and Current Offenses/Dispositions

As indicated, Jack has been convicted of three counts of breaking and entering and theft. These involved breaking into garages and stealing items of relatively small value. He has seven prior convictions for similar offenses and two periods of probation. There were numerous infractions during the probation sentences, including reporting problems, truancy, and reoffending. Jack has served no periods in detention or custody.

2. Family/Parenting

Jack is an only child. He is living with his mother. The family has had no contact with his biological father for some years. There is a positive bond between Jack and his mother, but the latter has a history of psychiatric and drinking problems. Her common-law partner was living in the home until 2 years ago and this person was verbally abusive toward Jack and his mother. Jack may have some continuing emotional problems from that situation.

Jack's mother has a great deal of difficulty coping and over the past few years she and Jack have frequently moved. Jack's maternal grandfather lived nearby until his death within the past year. His passing was unfortunate because he was one of the few elements of stability in the family.

While Jack's mother seems to care about him, her ability to supervise him is very inadequate. She is very inconsistent in her parenting, ranging from punitive to permissive practices. Jack seems to generally ignore her efforts to regulate his behavior. The Children's Aid Society has been involved in the home in the past.

3. Education/Employment

School reports indicate that Jack is of average or slightly above average ability. His behavior has never been a problem at school and he is always described as a polite and slightly withdrawn youth. Although not particularly sociable, he appears to have no problems in relating to other students. Nevertheless, his academic performance has always been below average. Jack appears to lack the motivation to do his school work and he has frequently been truant from school. His mother has generally been uninterested in cooperating with the school on these issues. In the past, the school authorities have contacted the Children's Aid Society about the possibility that Jack is neglected by his mother.

4. Peer Relations

Jack has generally been described as a "loner" with few close friends. He appears to spend a great deal of time by himself. When things are difficult at home, he spends time alone in a "fort" he has constructed in a woodland near his home. On the other hand, he does not seem to be actively rejected by his peers. His most recent offenses were carried out in association with a boy of his own age who has a minor criminal history.

5. Substance Abuse

There is no evidence that Jack has ever used drugs or alcohol, and he seems to express no interest in them.

6. Leisure/Recreation

Jack has expressed some interest in outdoor activities such as fishing, wood carving, and hiking, but he has received little opportunity or encouragement to engage in these activities. Little of his time is spent in constructive activity.

*Case Study 2: Moderate Risk provides an example of a full assessment (see Figures 3.5-3.11).

Youth Level of Service/Case Management Inventory (YLS/CMI) 7. Personality/Behavior Jack might have unresolved issues because of the verbal abuse inflicted by his stepfather and, perhaps, the absence of his biological father. However, he does not exhibit serious emotional, behavioral, or social adjustment issues and he shows no signs of passive or active anger or aggression. He has no issues with self-control or attention, and he seems capable of experiencing normal levels of guilt. Adults generally see Jack as bright, cooperative, and friendly and this should be considered an area of strength. 8. Attitudes/Orientation Jack seems to have little respect for the justice system, but he does not have strong antisocial attitudes or feelings. Rather, his rejection of the system seems to be passive, consistent with his lack of concern for his own welfare. Jack is not an oppositional or defiant young man, but he seems to have little interest in addressing his problems and, at times, he has actively rejected his mother's attempts to help him.

16

	Figure 3.5
Jack's	YLS/CMI Form Part I
,	YLS/CMI
	Andrews, Ph.D., & Alan W. Leschied, Ph.D.
Name of Assessed: Jack	Gender: M F Age: 14
Date of Birth: 04 / 27 / 1988	Today's Date: 05 / 13 / 2002
Part I: Assessment of Risks and Needs	
decisions regarding level of service, supervision, and that apply to the juvenile being assessed. If the significant with a checkmark ✓ in the "Strength" box.	ttributes of juvenile offenders and their situations relevant of departments of departments. Within each subscale, use an "X" to mark all item ubscale is considered to be an area of strength for the juvenil. The items are explained in Appendix A of the User's Manual.
1. Prior and Current Offenses/Dispositions:	Comments: Multiple changes of break-enter-that
a. Three or more prior convictions	over in past 2 years 7 convertions
b. Two or more failures to comply c. Prior probation	
d. Prior custody	2 prior probation orders
e. Three or more current convictions	Source(s) of information:
	Police; probation officer; CIC
2. Family Circumstances/Parenting:	Comments:
a. Inadequate supervision	Lives with mother; no contact with biological
b. Difficulty in controlling behavior c. Inappropriate discipline	warm relations with mother, but very inadequate
d. Inconsistent parenting	and physical conditions of the home
e, Poor relations (father - youth) f. Poor relations (mother - youth)	Comments: Lives with mather; no contact with biological Inther or stephister for 2 years; abusing stephister warm relating with mather but very inadequate parenting; CAS referral because of neglect and physical conditions of the home Source(s) of information:
	Probation officer; mother; youth
Strength 3. Education/Employment:	
5. Education/Employment.	Comments:
a. Disruptive classroom behavior b. Disruptive behavior on school	No behavior problems in school
property	Child is polite and easy to manage Appears to be average intelligence Frequent truency, poor attitude towards school
d. Problems with peers	Low achievement
e. Problems with teachers	~ acuico(mCN)
g. Unemployed/not seeking	Source(s) of information:
employment	Teacher; principal
Strength	
4. Peer Relations:	
a Some delinguest acquelete	Comments: pescribed as a loner with few friends
Some delinquent acquaintances Some delinquent friends	Recent association with delingment peers Most recent offense with peer accomplice
⊆ No/few positive acquaintances	most recent offense with peer accomplice
d. No/few positive friends	Source(s) of information:
Strength	Police; probation officer; mather
	, ,

Youth Level of Service/Case Management Inventory (YLS/CMI) Figure 3.6 Jack's YLS/CMI Form Part I (Continued) YLS/CMI By Robert D. Hoge, Ph.D., D. A. Andrews, Ph.D., & Alan W. Leschied, Ph.D. Within each subscale, use an "X" to mark all items that apply to the juvenile being assessed. If the subscale is considered to be an area of strength for the juvenile, indicate with a checkmark \checkmark in the "Strength" box, Part I: Assessment of Risks and Needs (Continued) 5. Substance Abuse: Comments: a. Occasional drug use b. Chronic drug use c. Chronic alcohol use d. Substance abuse interferes with life e. Substance use linked to offense(s) Source(s) of information: Probation officer; youth Strength 6. Leisure/Recreation: Comments: Spends most of his time above Some interest in outdoor activity, but little opportunity to parsue a. Limited organized activities b. Could make better use of time c. No personal interests Source(s) of information: Strength Probation officer; mother; youth 7. Personality/Behavior: Child is usually described as bright, cooperative and friendly individual who does have a sense of personal responsibility a. Inflated self-esteem b. Physically aggressive c. Tantrums d. Short attention span e. Poor frustration tolerance Source(s) of information: Probatton officer; police; teacher; youth Inadequate guilt feelings g. Verbally aggressive, impudent Strength 8. Attitudes/Orientation: Not a callons or defiant person, but has little respect for the justice system a. Antisocial/procriminal attitudes b. Not seeking help and little concern for his own welfare c. Actively rejecting hel d. Defies authority Source(s) of information: e. Callous, little concern for others Probotion officer, police, youth Strength

■ MHS Copyright © 2002, Multi-Health Systems Inc. All rights reserved. In the U.S.A., P.O. Box 950, North Tonawanda NY, 14120-0950 1-800-456-3003.

In Canada, 3770 Victoria Park Ave., Toronto, ON M2H 3M6, 1-800-268-6011. Internationally, +1-416-492-2627. Fax, +1-416-492-3343 or 1-888-540-4484.

Figure 3.7 Jack's YLS/CMI By Robert D. Hoge, Ph.D., D. A. Andrews, Ph.D., & Alan W. Leschied, Ph.D. Tart II: Summary of Risks and Needs um the total number of items marked with an "X" within each subscale and mark the risk level for each. There number of Xs in Column A and in Column B. Use the combined total to complete the Overall Total Risk Leve bottom of the page. Checkmarks in the boxes labelled "S" indicate a strength. The table below can be use unmary. Stormer Current Offenses Family Education Peers Substance Linuxel Personality Attitudes and the page. Column A Column B Prior and Current Offenses/Dispositions Risk Level: Low (0) Moderate (1-2) X X X X X X X X X X X X X X X X X X									Internre	tation and Hao
Sources Column A Column B									interpre	tation and Use
YLS/CMI By Robert D. Hoge, Ph.D., D. A. Andrews, Ph.D., & Alan W. Leschied, Ph.D. Fart II: Summary of Risks and Needs um the total number of Items marked with an "X" within each subscale and mark the risk level for each. There is number of Xs in Column A and in Column B. Use the combined total to complete the Overall Total Risk Leve in Eventual Personality Asia Scotos Prior and Family Education Peers Substance Leisure Personality Asia Low Moderate					_					
By Robert D. Hoge, Ph.D., D. A. Andrews, Ph.D., & Alan W. Leschied, Ph.D. art II: Summary of Risks and Needs um the total number of items marked with an "X" within each subscale and mark the risk level for each. There is number of Xs in Column A and in Column B. Use the combined total to complete the Overall Total Risk Leve bottom of the page. Checkmarks in the boxes labelled "S" indicate a strength. The table below can be use unmary. Scores Prior and Family Education Peers Substance Limitary Personality! Attitudes/Overall Total Risk Level: Low (O) Moderate (1-2) X X X X X X X X X X X X X X X X X X				Ja	ack's YLS/CI	MI Forn	n Part II			
By Robert D. Hoge, Ph.D., D. A. Andrews, Ph.D., & Alan W. Leschied, Ph.D. art II: Summary of Risks and Needs um the total number of items marked with an "X" within each subscale and mark the risk level for each. There is number of Xs in Column A and in Column B. Use the combined total to complete the Overall Total Risk Leve bottom of the page. Checkmarks in the boxes labelled "S" indicate a strength. The table below can be use unmary. Scores Prior and Family Education Peers Substance Limitary Personality! Attitudes/Overall Total Risk Level: Low (O) Moderate (1-2) X X X X X X X X X X X X X X X X X X					YLS	/CM	I			
um the total number of items marked with an "X" within each subscale and mark the risk level for each. There is number of Xs in Column A and in Column B. Use the combined total to complete the Overall Total Risk Level: Low (D) Scores Current Offenses Family Education Peers Substance Listure Personality Abits Moderate (1-2)		By Robert	D. Hoge,	Ph.D., D.				ın W. Lesch	nied, Ph.D.	
the number of Xs in Column A and in Column B. Use the combined total to complete the Overall Total Risk Level: Low (Prior and Current Offenses Family Education Peers Substance Leisure Personality Abide Personality Personality Abide Personality Abide Personality Abide Personality Abide Personality Abide Personality Abide Personality Personality Abide Personality Personality Personality Personality Abide Personality Personality Personality Abide Personality Personality Personality Personality Personality Personality Personality Abide Personality Personality Personality Personality Abide Personality Personality Personality Personality Abide Personality Perso	art II: Su	mmary of	Risks and	d Needs						
Column A Column B	he number o	of Xs in Colum	nn A and in	Column B	. Use the c	combin	ed total to co	mplete the O	verall Total R	lisk Level, at
Moderate High Moderate High Moderate High Moderate High Moderate High Moderate High	Scores		Family	Education	on Pe	ers				Attitudes/ Orientation
Figh Strongth Column A Column B				1	,	,				-
Strength Column A Column B Prior and Current Offenses/Dispositions Risk Level: Low (0) Moderate (1-2) High (3-5) S A Family Circumstances/Parenting Risk Level: Low (0-2) Moderate (3-4) High (5-6) A X X X X X X X X X X X X X X X X X X			1	V		<u> </u>		/		
Prior and Current Offenses/Dispositions Risk Level: Low (0) Moderate (1-2) High (3-5) X X Moderate (1-2) High (5-5)		V	V						/	
Prior and Current Offenses/Dispositions Risk Level: Low (0) Moderate (1-2) High (3-5) X X Moderate (1-2) High (5-5)			С	olumn A	Column B					
Sisk Level:	Prior and	Current Offe								
Low (0) Moderate (1-2) X X X						5. 5	substance At	ouse		
Moderate (1-2)						Risk	Level:	1		
2. Family Circumstances/Parenting Risk Level: Low (0-2) Moderate (3-4) High (5-6) 3. Education/Employment Risk Level: Low (0) Moderate (1-3) High (4-7) X X X X X X X X X X X X X								2		
2. Family Circumstances/Parenting Risk Level: Low (0-2) Moderate (3-4) High (5-6) 3. Education/Employment Risk Level: Low (0) Moderate (1-4) High (5-7) 7. Personality/Behavior Risk Level: Low (0) Moderate (1-4) High (5-7) 8. Attitudes/Orientation Risk Level: Low (0) Moderate (1-3) High (4-5) 8. Attitudes/Orientation Risk Level: Low (0) Moderate (1-3) High (4-5) 9. Overall Total Risk Level: Sum of Column A and Column B Totals [2] Low: (0-8) High (2-3-4) High (2-3-4) Column A 13. Column B		High (3-5)		X			The second secon			
2. Family Circumstances/Parenting Risk Level:						riigi	(5-5)	J		
Risk Level: Low (0-2)					S					
Risk Level: Low (0-2)	2. Family	Circumstan	ces/Parenti	ina		6. I	eisure/Recre	ation		
Low (0-2					X	Rist	Level			
#Igh (5-6)			:l:				gen			
### A second column A and Column B Totals Sight Level:			(3-4)		X		The state of the s],		
7. Personality/Behavior Risk Level: Low (0) Moderate (1-3) High (4-7) 4. Peer Relations Risk Level: Low (0-1) Moderate (2-3) High (4) S Column A A 7. Personality/Behavior Risk Level: Low (0) Moderate (1-4) High (5-7) 8. Attitudes/Orientation Risk Level: Low (0) Moderate (1-5) High (4-5) S Overall Total Risk Level: Low: (0-8) High (25-34) Wery High (35-42)		High (5-6)	7		S	High	(2-3)	1		
7. Personality/Behavior Risk Level: Low (0) Moderate (1-3) High (4-7) 4. Peer Relations Risk Level: Low (0-1) Moderate (2-3) High (4) S Overall Total Risk Level: Sum of Column A and Column B Totals Low: (0-8) High (2-3-34) Column A Column B										
3. Education/Employment Risk Level:				^		7. F	ersonality/B	ehavior		
3. Education/Employment Risk Level: Low (0) Moderate (1-3) High (4-7)				S		Rist	Level	,		
Moderate (1-4)		3. Education	/Employme	ent			part of the same o	3		
Low (0) Moderate (1-3) High (4-7)			-				See See			
Moderate (1-3) X X X X X X X X X			П			rtigh	(5-7)]		
8. Attitudes/Orientation Risk Level: Low (0) Moderate (1-3) High (4-5) Sum of Column A and Column B Totals= Low: (0-8) High (25-34) Column A S Column B Column B		Moderate								
8. Attitudes/Orientation Risk Level: Low (0) Moderate (1-3) High (4-5) Sum of Column A and Column B Totals= Low: (0-8) High (25-34) Column A Column B C		High (4-7) [X						
A. Peer Relations Risk Level: Low (0) Moderate (1-3) High (4-5) Sum of Column A and Column B Totals= Low: (0-8) High (23-34) Column A Column B				1,	V					
A. Peer Relations Risk Level: Low (0) Moderate (1-3) High (4-5) Sum of Column A and Column B Totals= Low: (0-8) High (23-34) Column A Column B						8. /	ttitudes/Ori	entation		
4. Peer Relations Risk Level: Low (0-1) Moderate (2-3) High (4) Sum of Column A and Column B Totals= Low: (0-8) High (25-34) Column A Column B				X	X					
4. Peer Relations Risk Level: Low (0-1) Moderate (2-3) High (4) Sum of Column A and Column B Totals= Low: (0-8) High (25-34) Column A Column B Column B Column B Column B							grave and the same	,		
Risk Level: Low (0-1) Moderate (2-3) High (4) S Column A Column A Column B				S		Mod	erate (1-3)	1		
Low (0-1) Moderate (2-3) High (4) Sum of Column A and Column B Totals= Low: (0-8) High (23-34) Column A Column A Column B Column B		4. Peer	Relations			High	(4-5)			
Low (0-1) Moderate (2-3) High (4) Sum of Column A and Column B Totals= Low: (0-8) High (23-34) Column A Column A Column B Column B		Risk Leve	el:	~	[8]	Γ	0	verall Total	Risk Level	
High (4)				X		ŀ				
Low: (0-8) Moderate: (9-22) High (23-34) Very High (35-42)			(2-3)	×			Sum of Colun	nn A and Col	umn B Totals	- [18]
Column A S Column B Very High (35-42)		High (4)					Low: (0-8)		Moderate: (9	9-22)
				[2]						
				0		Į				
			Column 5			-	8			
1000		(13	5					
						200	_			
19						19				

Reprinted from *Youth Level of Service/Case Management Inventory (YLS/CMI) User's Manual* (9-29), by R. D. Hoge & D.A. Andrews, North Tonawanda, NY: Multi-Heath Systems, Inc. Copyright [2006] by Multi-Health Systems, Inc. Reprinted with permission.

	Figure 3.8 Jack's YLS/CMI Form Part III	
	YLS/CMI	
By Robert D. Hoge, I	Ph.D., D. A. Andrews, Ph.D., &	Alan W. Leschied, Ph.D.
Part III: Assessment of Other 1. Family/Parents	Needs and Special Consider	ations
Chronic History of Offenses Emotional Distress/Psychiatric Drug/Alcohol Abuse Marital Conflict	Financial/Accommodation Proble Uncooperative Parents Cultural/Ethnic Issues Abusive Father	
Comments: Mother has serious with abusive men.	emotional and drinking pro lone is physically madequ	blems and history of involvement wate i recent death of grand to ther and child.
who was a stabil	izing force in life of mid	her and child.
2. Youth		
□ Health Problems □ Physical Disability □ Low Intelligence/Developmental Delay □ Learning Disability ☑ Underachievement □ Poor Problem-Solving Skills ☑ Victim of Physical/Sexual Abuse ☑ Victim of Neglect	Peers Outside Age Range Depressed Low Self-esteem Inappropriate Sexual Activity Racist/Sexist Attitudes Poor Social Skills Engages in Denial Suicide Attempts	☐ Third Party Threat ☐ History of Sexual/Physical Assault ☐ History of Assault on Authority Figures ☐ History of Weapons Use ☐ History of Fire Setting ☐ History of Escapes ☐ Protection Issues ☑ Adverse Living Conditions
☑ Shy/Withdrawn Comments: (Note any special responsive comments) ☐ Shy/Withdrawn ☐	Diagnosis of Psychosis ity considerations including the nee	Other (specify): d for culturally specific services)
		AND THE PERSON NAMED IN
Part IV: Your Assessment of th	ne Juvenile's General Risk/N	eed Level
Part IV: Your Assessment of the Taking into account all available inform differs from that of the inventory, pleas	ation, provide your estimate of the r	eed Level isk level for this case. If your risk estimation
Taking into account all available inform differs from that of the inventory, pleas Risk Level: Reasons:	ation, provide your estimate of the r	
Taking into account all available inform differs from that of the inventory, pleas Risk Level: Low Reasons:	ation, provide your estimate of the r	
Taking into account all available inform differs from that of the inventory, pleas Risk Level: Reasons: Low	ation, provide your estimate of the r	
Taking into account all available inform differs from that of the inventory, pleas Risk Level: Low Moderate High	ation, provide your estimate of the r	
Taking into account all available inform differs from that of the inventory, pleas Risk Level: Low Moderate High	ation, provide your estimate of the r	

	Figure 3.8 Jack's YLS/CMI Form Part III	
	YLS/CMI	
By Robert D. Hoge, I	Ph.D., D. A. Andrews, Ph.D., &	Alan W. Leschied, Ph.D.
Part III: Assessment of Other 1. Family/Parents	Needs and Special Consider	ations
Chronic History of Offenses Emotional Distress/Psychiatric Drug/Alcohol Abuse Marital Conflict	Financial/Accommodation Proble Uncooperative Parents Cultural/Ethnic Issues Abusive Father	
Comments: Mother has serious with abusive men.	emotional and drinking pro lone is physically madequ	blems and history of involvement wate i recent death of grand to ther and child.
who was a stabil	izing force in life of mid	her and child.
2. Youth		
□ Health Problems □ Physical Disability □ Low Intelligence/Developmental Delay □ Learning Disability ☑ Underachievement □ Poor Problem-Solving Skills ☑ Victim of Physical/Sexual Abuse ☑ Victim of Neglect	Peers Outside Age Range Depressed Low Self-esteem Inappropriate Sexual Activity Racist/Sexist Attitudes Poor Social Skills Engages in Denial Suicide Attempts	☐ Third Party Threat ☐ History of Sexual/Physical Assault ☐ History of Assault on Authority Pigures ☐ History of Weapons Use ☐ History of Fire Setting ☐ History of Escapes ☐ Protection Issues ☑ Adverse Living Conditions
☑ Shy/Withdrawn Comments: (Note any special responsive comments) ☐ Shy/Withdrawn ☐	Diagnosis of Psychosis ity considerations including the nee	Other (specify): d for culturally specific services)
		AND THE PERSON NAMED IN
Part IV: Your Assessment of th	ne Juvenile's General Risk/N	eed Level
Part IV: Your Assessment of the Taking into account all available inform differs from that of the inventory, pleas	ation, provide your estimate of the r	eed Level isk level for this case. If your risk estimation
Taking into account all available inform differs from that of the inventory, pleas Risk Level: Reasons:	ation, provide your estimate of the r	
Taking into account all available inform differs from that of the inventory, pleas Risk Level: Low Reasons:	ation, provide your estimate of the r	
Taking into account all available inform differs from that of the inventory, pleas Risk Level: Reasons: Low	ation, provide your estimate of the r	
Taking into account all available inform differs from that of the inventory, pleas Risk Level: Low Moderate High	ation, provide your estimate of the r	
Taking into account all available inform differs from that of the inventory, pleas Risk Level: Low Moderate High	ation, provide your estimate of the r	

		Jack's		Figure 3.10 se Manageme	nt Form Part	VII		
			,	/LS/CM	ī			
	By Robert	t D. Hoge, Pl		,		an W. Leschie	ed, Ph.D.	
Name	of Assesse	d: Jack			Gender: (M) F Ac	ge: 14	
Date	of Birth: O	4 / 27 / 19			Today's Date	: 08 / (3	12007	
Part VII	: Case M	anagement	Review					
		Prior Ri	sk Rating (Che	eck One)	Changes i	n Risk Level (Ch	neck One)	
. Risk Level	Low	Moderate	High	Very High	Low	Moderate	High	Very High
Offenses and Dispositions			/				/	
Family							,	
Factors						,	V	
Education and Employment		/				1		
Peer			./			1		
Relations Substance		-			-	V		
Abuse					/			
Leisure/			1				1	
Recreation Personality/					1		V	
Behavior		/			/			
Attitudes/ Orientation			/					
Orientation						- 10 Janes		The second
				Overall Ra	tina			
			Prior	Overall ita		urrent		
			Low			ow loderate		
		l s	Moderate High			igh		
			□ Very High		□ v	ery High		
Contact Le	vel							
	Administra	ative 🗆	Minimum	150	Medium		Maximun	n
B. Other chan Indicate any ot		in circumstance	es, includina n	ew charges. c	ourt appearan	ces, or contacts	since last revi	ew:
There W		no new	Chahal	activity				
C. Non-compl	iance with o	court orders (ac	tion taken/co	mments)	all am	bation dire	ection	
Jack 1	1-0 PC	a. Coopin	- 'u	7	711	Jan Carl		

Reprinted from *Youth Level of Service/Case Management Inventory (YLS/CMI) User's Manual* (9-29), by R. D. Hoge & D.A. Andrews, North Tonawanda, NY: Multi-Heath Systems, Inc. Copyright [2006] by Multi-Health Systems, Inc. Reprinted with permission.

	Interpretation and
	Figure 3.11
	Jack's YLS/CMI Case Management Form Part VII (Continued)
	YLS/CMI
By Robert	D. Hoge, Ph.D., D. A. Andrews, Ph.D., & Alan W. Leschied, Ph.D.
Part VII: Case Manag	ement Review (Continued)
D. Progress/Revisions in Ca	ase Management Plan
Review the current case man	agement goals and any progress/revisions to the plan:
Goal One: Activities	☐ Achieved ☑ Partly Achieved ☐ Not Achieved
nelping a neig	participation in the photography (lub he has also been the weekend with odd jobs) Achieved Partly Achieved Not Achieved
-64/00/	
is making some	
is making some	111111111111111111111111111111111111111
Goal Three: Mother	e progrets, although it is slow
Goal Three: Mother Comments: The mother has worker and is a joined the support pleased that his	been receiving counse in addressing her issues. She has also re group and seems to enjoy the weekly meetings: Jack seems the reproblems: the home seems the matter is trying to address her problems: the home seems.
Goal Three: Mother Comments: The matter has worker and is a joined the suppose pleased that his more stable to	been receiving counse in addressing her issues? She has also re group and seems to enjoy the weekly meetings; Jack seems making is trying to address her problems; the hone seems are provided.
Goal Three: Mother Comments: The mother has worker and is proposed that supposed that his more stable to	been receiving counse in the community mental head some propers in addressing her issues? She has also regions and seems to enjoy the weekly meetings. Dack seems matter is trying to address her problems: the home seems are provided. Achieved Partly Achieved Not Achieved

Youth Level of Service/Case Management Inventory (YLS/CMI)

Case Study 3: High Risk

The subject of the third case study is Michael, a 17-yearold male. Parts I-III of Michael's YLS/CMI results for this case study are illustrated in Figures 3.12–3.15.

Reason for Assessment

To aid the disposition decision, the Family Court Judge Potter has directed that a pre-disposition report be prepared. The YLS/CMI results form the basis for this report.

Sources of Information

The YLS/CMI was completed on the basis of information from a review of file information (prior probation and police reports), an interview with Michael's mother, a telephone interview with the school principal, a telephone interview with the juvenile police officer, and a 2½-hour interview with Michael.

Background

Michael is a 17-year-old youth who has convictions for two counts of felony and one count of misdemeanor assaults. He has a lengthy criminal history, having served periods of probation and custody. He has been held in detention since his arrest. As documented below, there are significant problems in Michael's family and he has associations with antisocial gang members.

There have been no disciplinary concerns during Michael's current period of detention and he seems to have adjusted well to his confinement. He presented as friendly and cooperative during the interview.

Interpretation of Results

1. Prior and Current Offenses/Dispositions

Michael has been convicted of two counts of felony and one count of misdemeanor assaults. The assaults relate to two incidents where he was part of a group of 4 or 5 youths who forced themselves into homes and assaulted the occupants. The accused, as well as the victims, are known to be involved in the drug trade to a minor extent. Michael neither admitted nor denied the offenses.

Michael's criminal history began at 12 years of age. He has been convicted of robbery, burglary, four counts of disorderly conduct, and seven counts of assault. Most of the crimes have been in association with a loosely organized gang. There is no evidence that any of the assaults produced significant physical injuries. Michael claims that most of the assaults have resulted from efforts to protect family or friends.

Michael has received one secure custody disposition (8 months) and four probation dispositions, and he has three violations for failure to observe court orders.

2. Family/Parenting

Michael lives with his mother, three younger sisters, and two younger brothers. Although the family is dysfunctional in many respects, the family members are close to one another and Michael seems to have a protective attitude toward his siblings. Michael's biological father has not contacted the family for some years and Michael appears to be psychologically affected by the perception that his father has deserted the family.

Michael's mother is on probation for welfare fraud and possession of cocaine. She has a minor criminal history and a history of drug and alcohol abuse, although she has apparently been abstinent for several months. Michael's two younger brothers have minor criminal histories and his biological father has served some time in prison. The family has been supported mainly through social assistance and has moved often because of evictions.

Although Michael and his mother appear to care for each other, his mother has provided very inadequate parenting. She sets rules, but does not enforce them consistently. Her primary form of discipline is to yell at her children and their usual response is to ignore her and do what they please. On the other hand, Michael's mother is committed to her children and wishes to address the family problems.

Special note should be made of the strong and cohesive bond between Michael's mother and her children. This is a potential strength factor in the situation.

3. Education/Employment

Michael was frequently truant from school and his academic performance was generally rated as poor to adequate (mostly Cs and Ds). The teachers felt that he was performing significantly below his capacity, but he shows no indications of attention span problems or learning disabilities. He is able to focus on the task at hand and he can perform well when he chooses to do so and when the environment is structured and supportive.

While Michael's behavior has presented no serious problems in the classroom setting, his relations with other students outside of the classroom have been troubled. Sometimes he exhibits good social skills and relates easily to others, but he has been involved in serious physical confrontations with some students. Michael claims these fights were justified to protect his "honor" and that of his family. The school recently expelled Michael for his fighting,

Interpretation and Use

since they have a zero-tolerance policy towards violence. Since his expulsion, Michael has been urged to seek either full-time or part-time employment, but he has shown no interest in doing this, so far.

4. Peer Relations

Most of Michael's friends are 3–4 years older than Michael and most of them have a criminal history. They are members of a loose-knit gang, and Michael's most recent convictions resulted from actions carried out with this gang. Michael has virtually no positive relationships and claims that he is not seriously involved with any girls at the present time.

5. Substance Abuse

Michael denies having any problems with drugs or alcohol and his drug screens have consistently been negative. He admits to having using marijuana on occasion. There are suspicions that he may be dealing in drugs, but there is no evidence to support this.

6. Leisure/Recreation

Michael is not involved in any positive organized activities. Mostly, he plays basketball or just hangs out with his friends. The family has limited funds and this has probably hindered efforts to involve Michael in organized sports or hobbies. He expresses some interest in sports, motorcycles, and photography but has not acted on those interests.

7. Personality/Behavior

Michael has a history of verbal and physical assaults against youths. He does not seem to tolerate frustration well and he does not behave in a mature fashion when dealing with perceived insults to himself and his family. He has shown little evidence of sympathy for his victims, generally feeling they have got what they deserved. On the other hand, Michael can behave in a pleasant manner and adults generally feel some sympathy for his problems and a willingness to help him. The latter characteristic is a potential strength factor in the situation.

8. Attitudes/Orientation

Michael expresses a lack of respect for the police and the judicial system. He feels that the system is racist, that he has often been harassed because of his color, and that he was convicted of assault simply for defending his personal or family honor. While some of these attitudes and feelings may be justified, Michael must learn to respond to these situations with nonviolent strategies. Based on Michael's attitude to his family, he does not seem to lack empathy, which would prevent him from adopting such strategies.

Michael is not actively seeking help, but he has been willing to participate in court-directed programming, and he has responded well to previous interventions.

M. A.	Figure 3.12
Micha	ael's YLS/CMI Form Part I
	YLS/CMI
By Robert D. Hoge, Ph.D., D.	A. Andrews, Ph.D., & Alan W. Leschied, Ph.D.
	13
Name of Assessed: Michael	Gender: M F Age: 17
Date of Birth: 03 / 21 / 1985	Today's Date: 05 / 13 / 2002
men dd yyyy	min dd ysyy
Part I: Assessment of Risks and Needs (LS/CMI is a quantitative screening survey of	attributes of juvenile offenders and their situations relevant
	and programming. Within each subscale, use an "X" to mark all ite
	subscale is considered to be an area of strength for the juveni
ndicate with a checkmark v in the "Strength" bo	x. The items are explained in Appendix A of the User's Manual.
1. Prior and Current Offenses/Dispositions:	
a. Three or more prior convictions	Current convictions - 2 felony & I mis demenon
b. Two or more failures to comply	assault; 12 prior convictions; 4 probation & 1 secure constody dispositions; 3 probation violations
c. Prior probation X	3 probation violations
e. Three or more current convictions X	Source(s) of information:
	Official records; probation officer
2. Family Circumstances/Parenting:	Comments:
a. Inadequate supervision	comments: Lives with mother & siblings: no contact with father: Strong & cohesive family unt but very dys functions : mother history or drug/alcoho abuse & miner criminal history; mothers, parenting very inadequate; trequent moves Source(s) of information:
b. Difficulty in controlling behavior c. Inappropriate discipline	dys functional; nother watery or drug/alcohol
d. Inconsistent parenting	parenting very inadequate: tree ment moves
e. Poor relations (father - youth)	Source(s) of information:
	Arobation officer; mother; youth
Strength 3. Education/Employment:	to providing Manager a recoverage from children, Therefore
5. Education/Employment.	Comments:
a. Disruptive classroom behavior b. Disruptive behavior on school	Low achievement Assaults against students
property	Expelled for assaults
c. Low achievement d. Problems with peers	No serious effort to find a job
e. Problems with teachers f. Truancy	
g. Unemployed/not seeking	Source(s) of information:
employment	School & youth
Strength	
4. Peer Relations:	Comments
a. Some delinquent acquaintances	Comments: Associates with antisocial gang Current conviction related to gang activities
b. Some delinquent friends	Current conviction related to gang activities
c. No/few positive acquaintances	No prosocial friends
d. No/few positive friends	Source(s) of information:
Strength	Probation officer; mother; youth
	reserved. In the U.S.A., P.O. Box 950, North Tonawanda NY, 14120-0950 1-800-456-3003. 3M6, 1-800-268-6011. Internationally, +1-416-492-2627. Fax, +1-416-492-3343 oct -888-540-4484.

Interpretation and Use Figure 3.13 Michael's YLS/CMI Form Part I (Continued) YLS/CMI By Robert D. Hoge, Ph.D., D. A. Andrews, Ph.D., & Alan W. Leschied, Ph.D. Within each subscale, use an "X" to mark all items that apply to the juvenile being assessed. If the subscale is considered to be an area of strength for the juvenile, indicate with a checkmark ✓ in the "Strength" box. Part I: Assessment of Risks and Needs (Continued) 5. Substance Abuse: Admits to occasional marijuana use Suspicion of minor drug dealing, but no evidence a. Occasional drug use b. Chronic drug use c. Chronic alcohol use d. Substance abuse interferes with life Source(s) of information: e. Substance use linked to offense(s) Abbation officer; youth; police Strength 6. Leisure/Recreation: Comments:
A few interests but does not participate in them, mostly just hangs around with friends Watches TV, plays video games, basketball Source(s) of information: a. Limited organized activities b. Could make better use of time c. No personal interests Strength Probation officer; youth 7. Personality/Behavior: Comments: History of verbal and physical assaults. Little remorbe for the harm done to vieture a. Inflated self-esteem b. Physically aggressive Difficulty in controlling emotions/anger c. Tantrums d. Short attention span e. Poor frustration tolerance Source(s) of information: f. Inadequate guilt feelings g. Verbally aggressive, impudent Probation officer; school, mother, youth Strength 8. Attitudes/Orientation: Comments:
Lack of respect for police/Justice system
(complains of racism), general lack of respect
for authority; not seeking help but has
been cooperative with interventing in past
Source(s) of information: a. Antisocial/procriminal attitudes b. Not seeking help c. Actively rejecting help d. Defies authority e. Callous, little concern for others Probation officer; youth Strength MHS Copyright © 2002, Multi-Health Systems Inc. All rights reserved. In the U.S.A., P.O. Box 950, North Tonawanda NY, 14120-0950 1-800-456-3003.

In Canada, 3770 Victoria Park Ave., Toronto, ON M2H 3M6, 1-800-268-6011. Internationally, +1-416-492-2627. Fax, +1-416-492-3343 or 1-888-540-4484. 27

Figure 3.14 Michael's YLS/CMI Sum the total number of items marked with an "X" within each subscale and mark the risk level for each the number of Xs in Column A and in Column B. Use the combined total to complete the Overall Total Ri the bottom of the page. Checkmarks in the boxes labelled "S" indicate a strength. The table below can be summary. Scores Current Offenses Family Education Peers Substance Leisure Personality Recreation Behavior Recreation Behavior Recreation Research Recreation Risk Level: Low (0) Moderate (1-2) High (3-5) X X X X X X X X X	YLS/CMI A. Andrews, Ph.D., & Alan W. Leschied, Ph.D. "within each subscale and mark the risk level for each. Then Use the combined total to complete the Overall Total Risk Level labelled "S" indicate a strength. The table below can be used Peers Substance Leisure/ Personality/ Attitute Recreation Behavior Orient	th	d mark th	I	/LS/CMI Fo		М			
By Robert D. Hoge, Ph.D., D. A. Andrews, Ph.D., & Alan W. Leschied, Ph.D. Part II: Summary of Risks and Needs Sum the total number of items marked with an "X" within each subscale and mark the risk level for each the number of Xs in Column A and in Column B. Use the combined total to complete the Overall Total Ri the bottom of the page. Checkmarks in the boxes labelled "S" indicate a strength. The table below can b summary. Scores Prior and Family Education Peers Substance Personaltry Recreation Peersonaltry	YLS/CMI A. Andrews, Ph.D., & Alan W. Leschied, Ph.D. ("within each subscale and mark the risk level for each. Then Use the combined total to complete the Overall Total Risk Level labelled "S" indicate a strength. The table below can be used Peers Substance Leisure/ Personality/ Attitue Recreation Behavior Oriented	th	d mark th	I		cnaei s r	IVI			
By Robert D. Hoge, Ph.D., D. A. Andrews, Ph.D., & Alan W. Leschied, Ph.D. Part II: Summary of Risks and Needs Sum the total number of items marked with an "X" within each subscale and mark the risk level for each the number of Xs in Column A and in Column B. Use the combined total to complete the Overall Total Rithe bottom of the page. Checkmarks in the boxes labelled "S" indicate a strength. The table below can b summary. Scores Prior and Surrent Offenses Family Education Peers Substance Recreation Recreation Recreation Responsitions Column A Column B 1. Prior and Current Offenses/Dispositions Risk Level: Low (0) Moderate (1-2) X	A. Andrews, Ph.D., & Alan W. Leschied, Ph.D. ("within each subscale and mark the risk level for each. Then Use the combined total to complete the Overall Total Risk Level labelled "S" indicate a strength. The table below can be used Peers Substance Leisure/ Recreation Personality/ Attitute Peers Abuse Recreation Personality/ Orient	th	d mark th		SICM		-			
By Robert D. Hoge, Ph.D., D. A. Andrews, Ph.D., & Alan W. Leschied, Ph.D. Part II: Summary of Risks and Needs Sum the total number of items marked with an "X" within each subscale and mark the risk level for each the number of Xs in Column A and in Column B. Use the combined total to complete the Overall Total Rithe bottom of the page. Checkmarks in the boxes labelled "S" indicate a strength. The table below can b summary. Scores Prior and Surrent Offenses Family Education Peers Substance Recreation Recreation Recreation Responsitions Column A Column B 1. Prior and Current Offenses/Dispositions Risk Level: Low (0) Moderate (1-2) X	A. Andrews, Ph.D., & Alan W. Leschied, Ph.D. ("within each subscale and mark the risk level for each. Then Use the combined total to complete the Overall Total Risk Level labelled "S" indicate a strength. The table below can be used Peers Substance Leisure/ Recreation Personality/ Attitute Peers Abuse Recreation Personality/ Orient	th	d mark th			YL				
Sum the total number of items marked with an "X" within each subscale and mark the risk level for each the number of Xs in Column A and in Column B. Use the combined total to complete the Overall Total Ri the bottom of the page. Checkmarks in the boxes labelled "S" indicate a strength. The table below can b summary. Scores	Use the combined total to complete the Overall Total Risk Levis labelled "S" indicate a strength. The table below can be used Peers Substance Recreation Personality/ Behavior Orient V	te	complete				Ph.D., I	D. Hoge,	By Robert	
the number of Xs in Column A and in Column B. Use the combined total to complete the Overall Total Ri the bottom of the page. Checkmarks in the boxes labelled "S" indicate a strength. The table below can b summary. Scores	Use the combined total to complete the Overall Total Risk Levis labelled "S" indicate a strength. The table below can be used Peers Substance Recreation Personality/ Behavior Orient V	te	complete				d Needs	Risks an	mmary of	Part II: Su
Column A Column B	Peers Abuse Recreation Behavior Orient		engui. 11	ed total to	he combi	B. Use th	Column	nn A and in	of Xs in Colum	he number of he bottom o
Strongth Strongth Column A Column B	V V				Peers	ion	Educa	Family		
Column A Column B I. Prior and Current Offenses/Dispositions Risk Level: Low (0) High (3-5) X X X X X X X X X X X X X X X X X X	V V	-	+	V			+			
Column A Column B I. Prior and Current Offenses/Dispositions Risk Level: Low (0) Moderate (1-2) X X X X X X X X X X X X X X X X X X	olumn B	V	1		V		V	1	/	
A. Prior and Current Offenses/Dispositions Risk Level: Low (0) Moderate (1-2)	olumn B	_			- D	Calum	aluma A			Strength
Risk Level:					in B	Colum			Current Offe	Prior and
Risk Level:	Risk Level: Low (0) Moderate (1-2) High (3-5)			k Level: (0) lerate (1-2)	Ris Low Mod		x x	(1-2)	Low (0) Moderate	
3. Education/Employment Risk Level: Low (0) Moderate (1-4) High (5-7) X X X X X X X X X X X X X X X X X X	X Risk Level: Low (0)			k Level: (0) derate (1) 1 (2-3)	Ris Lov Mod Hig	X	x x x	(3-4)	Risk Leve Low (0-2) Moderate	2. Family
X X St. Attitudes/Orientation	X Risk Level: Low (0) Moderate (1-4) X High (5-7)	10		k Level: (0) derate (1-4)	Ris Lov Mod	X	ent X	rel:	Risk Lev Low (0) Moderate	:
4. Peer Relations Risk Level: Low (0) Moderate (1-3) High (4-5) Overall Total Risk Level: Sum of Column B Totals	Risk Level: Low (0) Moderate (1-3) High (4-5)	II	Overall	k Level: (0) derate (1-3) h (4-5)	Ris Lov Mo Hig	x	x s	el:	Risk Lev Low (0-1)	
High (4) X Low: (0-8) Moderate: (9	Low: (0-8)	_		Low: (0-8) High (23-3		12	[S]	Column A	High (4)	

Reprinted from *Youth Level of Service/Case Management Inventory (YLS/CMI) User's Manual* (9-29), by R. D. Hoge & D.A. Andrews, North Tonawanda, NY: Multi-Heath Systems, Inc. Copyright [2006] by Multi-Health Systems, Inc. Reprinted with permission.

				Interpretation and Use
		Figure 3.15		
	1	Aichael's YLS/CMI Form Part III		
		YLS/CMI		
By Robert D. Hoge, I	Ph.D.	D. A. Andrews, Ph.D., & Ala	an '	W. Leschied, Ph.D.
Part III: Assessment of Other	Need	s and Special Considerati	ons	•
1. Family/Parents				
Chronic History of Offenses Emotional Distress/Psychiatric Drug/Alcohol Abuse Marital Conflict		Cultural/Ethnic Issues		Abusive Mother Significant Family Trauma (specify): Other (specify):
Comments:				
2. Youth				
☐ Health Problems	4	Peers Outside Age Range		Third Party Threat
☐ Health Problems ☐ Physical Disability ☐ Low Intelligence/Developmental Delay		Depressed Low Self-esteem		History of Sexual/Physical Assault History of Assault on Authority Figures
Learning Disability Underachievement		Inappropriate Sexual Activity		History of Weapons Use
□ Poor Problem-Solving Skills		Racist/Sexist Attitudes Poor Social Skills		History of Fire Setting History of Escapes
☐ Victim of Physical/Sexual Abuse ☐ Victim of Neglect		Engages in Denial Suicide Attempts		Protection Issues Adverse Living Conditions
Shy/Withdrawn		Diagnosis of Psychosis		Other (specify):
Comments: (Note any special responsiv	ity co	nsiderations including the need for	or cu	ulturally specific services)
				, , , , , , , , , , , , , , , , , , , ,
Part IV: Your Assessment of the				
Taking into account all available inform differs from that of the inventory, pleas			leve	el for this case. If your risk estimation
_				
Risk Level: Reasons:				
Moderate				
High				
Very High				
SEMHS Copyright © 2002, Multi-Health System In Canada, 3770 Victoria Park Ave., T	ems loc 4	I rights reserved. In the U.S.A. D.C. Box QCD North Towns	ana an	s NV 14170.0950 1.800.456.3003

Reprinted from *Youth Level of Service/Case Management Inventory (YLS/CMI) User's Manual* (9-29), by R. D. Hoge & D.A. Andrews, North Tonawanda, NY: Multi-Heath Systems, Inc. Copyright [2006] by Multi-Health Systems, Inc. Reprinted with permission.

By Robert D. Hoge, Ph.D., D. A. Andrews, Ph.D., & Alan W. Leschied, Ph.D.

Date of Birth://	Today's Date:/
roin dd yyyy	mm dd ylyr
Part I: Assessment of Risks and I	
decisions regarding level of service, supervi that apply to the juvenile being assessed.	ey of attributes of juvenile offenders and their situations relevant to sion, and programming. Within each subscale, use an "X" to mark all items of the subscale is considered to be an area of strength for the juvenile h" box. The items are explained in Appendix A of the User's Manual.
1. Prior and Current Offenses/Disposi	tions: Comments:
a. Three or more prior convictions	
b. Two or more failures to comply c. Prior probation d. Prior custody e. Three or more current convictions	Source(s) of information:
2. Family Circumstances/Parenting:	Comments:
a. Inadequate supervision b. Difficulty in controlling behavior c. Inappropriate discipline d. Inconsistent parenting e. Poor relations (father - youth) f. Poor relations (mother - youth) Strength	Source(s) of information:
3. Education/Employment:	Comments:
a. Disruptive classroom behavior b. Disruptive behavior on school property c. Low achievement d. Problems with peers e. Problems with teachers f. Truancy g. Unemployed/not seeking employment Strength	Source(s) of information:
4. Peer Relations:	Comments:
a. Some delinquent acquaintances b. Some delinquent friends c. No/few positive acquaintances d. No/few positive friends	Source(s) of information:

By Robert D. Hoge, Ph.D., D. A. Andrews, Ph.D., & Alan W. Leschied, Ph.D.

Within each subscale, use an "X" to mark all items that apply to the juvenile being assessed. If the subscale is considered to be an area of strength for the juvenile, indicate with a checkmark ✓ in the "Strength" box.

Part I: Assessment of Risks and Needs (Continued)

5. Substance Abuse:	Comments:
a. Occasional drug use	
b. Chronic drug use	MAIL CONTRACTOR OF THE PROPERTY OF THE PROPERT
c. Chronic alcohol use	iii iii
d. Substance abuse interferes with life	
e. Substance use linked to offense(s)	Source(s) of information:
Strength	
6. Leisure/Recreation:	
The section of the se	Comments:
a. Limited organized activities	
b. Could make better use of time	
c. No personal interests	Samuele) of information
Strongth	Source(s) of information:
Strength	
7. Personality/Behavior:	Comments:
a. Inflated self-esteem	Comments:
b. Physically aggressive	
c. Tantrums	and the same of th
d. Short attention span	
e. Poor frustration tolerance	an and a second
f. Inadequate guilt feelings	Source(s) of information:
g. Verbally aggressive, impudent	
g. verbany aggressive, impadent	
Strength	
8. Attitudes/Orientation:	Comments:
a. Antisocial/procriminal attitudes	
b. Not seeking help	
c. Actively rejecting help	
d. Defies authority	
e. Callous, little concern for others	Source(s) of information:
Strength	

By Robert D. Hoge, Ph.D., D. A. Andrews, Ph.D., & Alan W. Leschied, Ph.D.

Part II: Summary of Risks and Needs

Column A

Total

Sum the total number of items marked with an "X" within each subscale and mark the risk level for each. Then sum the number of Xs in Column A and in Column B. Use the combined total to complete the Overall Total Risk Level, at the bottom of the page. Checkmarks in the boxes labelled "S" indicate a strength. The table below can be used for a summary.

Scores	Prior and Current Offenses	Family	Education	Peers	Substance Abuse	Leisure/ Recreation	Personality/ Behavior	Attitudes/ Orientation
Low								
Moderate								
High								
Strength								

Column A Column B 1. Prior and Current Offenses/Dispositions 5. Substance Abuse Risk Level: Risk Level: Low (0) Low (0) Moderate (1-2) Moderate (1-2) High (3-5) High (3-5) S 6. Leisure/Recreation 2. Family Circumstances/Parenting Risk Level: Risk Level: Low (0) Low (0-2) Moderate (1) Moderate (3-4) High (2-3) High (5-6) S 7. Personality/Behavior S Risk Level: Low (0) 3. Education/Employment Moderate (1-4) Risk Level: High (5-7) Low (0) Moderate (1-3) High (4-7) S 8. Attitudes/Orientation Risk Level: Low (0) S Moderate (1-3) High (4-5) 4. Peer Relations Overall Total Risk Level: Risk Level: S Low (0-1) Sum of Column A and Column B Totals= Moderate (2-3) High (4) Low: (0-8) Moderate: (9-22) High (23-34) Very High (35-42) S

Column B

Total

By Robert D. Hoge, Ph.D., D. A. Andrews, Ph.D., & Alan W. Leschied, Ph.D.

Part III: Assessment of Other Needs and Special Considerations 1. Family/Parents Chronic History of Offenses Financial/Accommodation Problems □ **Abusive Mother** Emotional Distress/Psychiatric Uncooperative Parents Significant Family Trauma Drug/Alcohol Abuse Cultural/Ethnic Issues (specify): Marital Conflict Abusive Father ☐ Other (specify):_ Comments: 2. Youth Health Problems Peers Outside Age Range ☐ Third Party Threat Physical Disability Depressed History of Sexual/Physical Assault \Box Low Intelligence/Developmental Delay Low Self-esteem ☐ History of Assault on Authority Figures Learning Disability Inappropriate Sexual Activity ☐ History of Weapons Use Underachievement Racist/Sexist Attitudes ☐ History of Fire Setting Poor Problem-Solving Skills Poor Social Skills ☐ History of Escapes Victim of Physical/Sexual Abuse Engages in Denial ☐ Protection Issues Victim of Neglect Suicide Attempts ☐ Adverse Living Conditions Shy/Withdrawn Diagnosis of Psychosis ☐ Other (specify):____ Comments: (Note any special responsivity considerations including the need for culturally specific services) Part IV: Your Assessment of the Juvenile's General Risk/Need Level Taking into account all available information, provide your estimate of the risk level for this case. If your risk estimation differs from that of the inventory, please provide reasons why. Reasons: Risk Level: Low

Moderate High Very High

YLS/CMI: Case Management

By Robert D. Hoge, Ph.D., D. A. Andrews, Ph.D., & Alan W. Leschied, Ph.D.

	Name of Assessed:		-	Gender: M F Age:	
	Date of Birth:/	<u> </u>		Today's Date:/	
Part \	: Contact Level	Administrative/Paper			
		Minimum Supervision			
		Medium Supervision			
		Maximum Supervision			
Proba	ation Officer's Signature/Da	te	Supe	ervisor's Signature/Date	
Part	VI: Case Managemen	t Plan			
	Goal One		Mear	s of Achievement	
	Goal Two		Mean	s of Achievement	
		· · · · · · · · · · · · · · · · · · ·			
	Goal Three		Mean	s of Achievement	
	Goal Four		Mean	s of Achievement	